# Report on Plans and Priorities 2014–15

# Citizenship and Immigration Canada















Building a stronger Canada: Citizenship and Immigration Canada (CIC) strengthens Canada's economic, social and cultural prosperity, helping ensure Canadian safety and security while managing one of the largest and most generous immigration programs in the world.

#### **Publications Feedback Survey**

We invite you to provide us with your comments on this publication by completing our electronic feedback survey at cic.gc.ca/publications-survey.

#### Visit us on line

Facebook: www.facebook.com/CitCanada YouTube: www.youtube.com/CitImmCanada

Twitter: @CitImmCanada Website: www.cic.gc.ca

© Her Majesty the Queen in Right of Canada, represented by the Minister of Citizenship and Immigration, 2014

ISSN 2292-5929 Ci1-16/2014E-PDF

## 2014-2015 **ESTIMATES**

PART III—Departmental Expenditure Plans: Reports on Plans and Priorities

#### **Purpose**

Reports on Plans and Priorities (RPP) are individual expenditure plans for each department and agency. These reports provide increased levels of detail over a three-year period on an organization's main priorities by strategic outcome, program and planned/expected results, including links to related resource requirements presented in the Main Estimates. In conjunction with the Main Estimates, Reports on Plans and Priorities serve to inform members of Parliament on planned expenditures of departments and agencies, and support Parliament's consideration of supply bills. The RPPs are typically tabled soon after the Main Estimates by the President of the Treasury Board.

#### **Estimates Documents**

The Estimates are comprised of three parts:

Part I—Government Expenditure Plan—provides an overview of the Government's requirements and changes in estimated expenditures from previous fiscal years.

Part II—Main Estimates—supports the appropriation acts with detailed information on the estimated spending and authorities being sought by each federal organization requesting appropriations.

In accordance with Standing Orders of the House of Commons, Parts I and II must be tabled on or before March 1.

Part III—Departmental Expenditure Plans—consists of two components:

- Report on Plans and Priorities (RPP)
- Departmental Performance Report (DPR)

DPRs are individual department and agency accounts of results achieved against planned performance expectations as set out in respective RPPs.

The DPRs for the most recently completed fiscal year are tabled in the fall by the President of the Treasury Board.

Supplementary Estimates support Appropriation Acts presented later in the fiscal year. Supplementary Estimates present information on spending requirements that were either not sufficiently developed in time for inclusion in the Main Estimates or have subsequently been refined to account for developments in particular programs and services. Supplementary Estimates also provide information on changes to expenditure forecasts of major statutory items as well as on such items as: transfers of funds between votes; debt deletion; loan guarantees; and new or increased grants.

For more information on the Estimates, please consult the Treasury Board Secretariat Web site.<sup>1</sup>



#### **Links to the Estimates**

As shown above, RPPs make up part of the Part III of the Estimates documents. Whereas Part II emphasizes the financial aspect of the Estimates, Part III focuses on financial and non-financial performance information, both from a planning and priorities standpoint (RPP), and an achievements and results perspective (DPR).

The Management, Resources and Results Structure (MRRS) establishes a structure for display of financial information in the Estimates and reporting to Parliament via RPPs and DPRs. When displaying planned spending, RPPs rely on the Estimates as a basic source of financial information.

Main Estimates expenditure figures are based on the Annual Reference Level Update, which is prepared in the fall. In comparison, planned spending found in RPPs includes the Estimates as well as any other amounts that have been approved through a Treasury Board submission up to February 1<sup>st</sup> (See Definitions section). This readjusting of the financial figures allows for a more up-to-date portrait of planned spending by program.

#### Changes to the presentation of the Report on Plans and Priorities

Several changes have been made to the presentation of the RPP partially to respond to a number of requests—from the House of Commons Standing Committees on Public Accounts (PAC—Report 15<sup>2</sup>), in 2010; and on Government and Operations Estimates (OGGO—Report 7<sup>3</sup>), in 2012—to provide more detailed financial and non-financial performance information about programs within RPPs and DPRs, thus improving the ease of their study to support appropriations approval.

- In Section II, financial, human resources and performance information is now presented at the program and sub-program levels for more granularity.
- The report's general format and terminology have been reviewed for clarity and consistency purposes.
- Other efforts aimed at making the report more intuitive and focused on Estimates information were made to strengthen alignment with the Main Estimates.

#### How to read this document

RPPs are divided into four sections:

#### Section I: Organizational Expenditure Overview

This section allows the reader to get a general glance at the organization. It provides a description of the organization's purpose, as well as basic financial and human resources information. This section opens with the new Organizational Profile, which displays general information about the department, including the names of the minister and the deputy head, the ministerial portfolio, the year the department was established, and the main legislative authorities. This subsection is followed by a new subsection entitled Organizational Context, which includes the Raison d'être, the Responsibilities, the Strategic Outcomes and Program Alignment Architecture, the Organizational Priorities and the Risk Analysis. This section ends with the Planned Expenditures, the Alignment to Government of Canada Outcomes, the Estimates by Votes and the Contribution to the Federal Sustainable Development Strategy. It should be noted that this section does not display any non-financial performance information related to programs (please see Section II).



#### Section II: Analysis of Programs by Strategic Outcome

This section provides detailed financial and non-financial performance information for strategic outcomes, programs and sub-programs. This section allows the reader to learn more about programs by reading their respective description and narrative entitled "Planning Highlights." This narrative speaks to key services or initiatives which support the plans and priorities presented in Section I; it also describes how performance information supports the department's strategic outcome or parent program.

#### Section III: Supplementary Information

This section provides supporting information related to departmental plans and priorities. In this section, the reader will find future-oriented statement of operations and a link to supplementary information tables regarding transfer payments, as well as information related to the greening government operations, internal audits and evaluations, horizontal initiatives, user fees, major Crown and transformational projects, and up-front multi-year funding, where applicable to individual organizations. The reader will also find a link to the *Tax Expenditures and Evaluations Report*, produced annually by the Minister of Finance, which provides estimates and projections of the revenue impacts of federal tax measures designed to support the economic and social priorities of the Government of Canada.

#### Section IV: Organizational Contact Information

In this last section, the reader will have access to organizational contact information.

#### **Definitions**

#### Appropriation

Any authority of Parliament to pay money out of the Consolidated Revenue Fund.

#### Budgetary Vs. Non-budgetary Expenditures

Budgetary expenditures—operating and capital expenditures; transfer payments to other levels of government, organizations or individuals; and payments to Crown corporations. Non-budgetary expenditures—net outlays and receipts related to loans, investments and advances, which change the composition of the financial assets of the Government of Canada.

#### Expected Result

An outcome that a program is designed to achieve.

#### *Full-Time Equivalent (FTE)*

A measure of the extent to which an employee represents a full person-year charge against a departmental budget. FTEs are calculated as a ratio of assigned hours of work to scheduled hours of work. Scheduled hours of work are set out in collective agreements.

#### Government of Canada Outcomes

A set of high-level objectives defined for the government as a whole.

#### Management, Resources and Results Structure (MRRS)

A common approach and structure to the collection, management and reporting of financial and non-financial performance information.

An MRRS provides detailed information on all departmental programs (e.g., program costs, program expected results and their associated targets, how they align to the government's priorities and intended outcomes, etc.) and establishes the same structure for both internal decision making and external accountability.

#### Planned Spending

For the purpose of the RPP, planned spending refers to those amounts for which a Treasury Board submission approval has been received by no later than February 1, 2014. This cut-off date differs from the Main Estimates process. Therefore, planned spending may include amounts incremental to planned expenditure levels presented in the 2014–2015 Main Estimates.

#### Program

A group of related resource inputs and activities that are managed to meet specific needs and to achieve intended results, and that are treated as a budgetary unit.

#### Program Alignment Architecture

A structured inventory of a department's programs, where programs are arranged in a hierarchical manner to depict the logical relationship between each program and the Strategic Outcomes to which they contribute.

#### Spending Areas

Government of Canada categories of expenditures. There are <u>four spending areas</u><sup>4</sup> (social affairs, economic affairs, international affairs and government affairs) each comprised of three to five Government of Canada outcomes.

#### Strategic Outcome

A long-term and enduring benefit to Canadians that is linked to the department's mandate, vision and core functions.

#### Sunset Program

A time-limited program that does not have ongoing funding or policy authority. When the program is set to expire, a decision must be made as to whether to continue the program. (In the case of a renewal, the decision specifies the scope, funding level and duration).

#### Whole-of-Government Framework

A map of the financial and non-financial contributions of federal organizations receiving appropriations that aligns their programs to a set of high level outcome areas defined for the government as a whole.



# **TABLE OF CONTENTS**

Minister's Message	1
Section I: Organizational Expenditure Overview	3
Organizational Profile	3
Organizational Context	3
Raison d'être	3
Responsibilities	
Strategic Outcomes and Program Alignment Architecture	4
Organizational Priorities	6
Risk Analysis	9
Planned Expenditures	13
Alignment to Government of Canada Outcomes	17
Estimates by Vote	18
Contribution to the Federal Sustainable Development Strategy	18
Section II: Analysis of Programs by Strategic Outcome	20
Strategic Outcome 1: Migration of permanent and temporary residents that strengthens Canada's economy	20
Program 1.1: Permanent Economic Residents	22
Sub-program 1.1.1: Federal Skilled Workers	23
Sub-program 1.1.2: Federal Skilled Tradespersons	24
Sub-program 1.1.3: Quebec Skilled Workers	25
Sub-program 1.1.4: Provincial Nominees	
Sub-program 1.1.5: Live-in Caregivers	
Sub-program 1.1.6: Canadian Experience Class	
Sub-program 1.1.7: Federal Business Immigrants	
Sub-program 1.1.8: Quebec Business Immigrants	
Program 1.2: Temporary Economic Residents	
Sub-program 1.2.1: International Students	
Strategic Outcome 2: Family and humanitarian migration that reunites families and offers protection to the displaced and persecuted	
Program 2.1: Family and Discretionary Immigration	33
Sub-program 2.1.1: Spouses, Partners and Children Reunification	
Sub-program 2.1.2: Parents and Grandparents Reunification	
Sub-program 2.1.3: Humanitarian and Compassionate and Public Policy Considerations	
Program 2.2: Refugee Protection	
Sub-program 2.2.1: Government-assisted Refugees	
Sub-program 2.2.2: Privately Sponsored Refugees	36

Sub-program 2.2.3: Visa Office Referred Refugees	37
Sub-program 2.2.4: In-Canada Asylum	38
Sub-program 2.2.5: Pre-removal Risk Assessment	38
Strategic Outcome 3: Newcomers and citizens participate in fostering an integrated society	40
Program 3.1: Newcomer Settlement and Integration	41
Sub-program 3.1.1: Settlement	41
Sub-program 3.1.2: Grant to Quebec	
Sub-program 3.1.3: Immigration Loan	43
Sub-program 3.1.4: Resettlement Assistance Program	44
Program 3.2: Citizenship for Newcomers and All Canadians	45
Sub-program 3.2.1: Citizenship Awareness	46
Sub-program 3.2.2: Citizenship Acquisition, Confirmation and Revocation	46
Program 3.3: Multiculturalism for Newcomers and All Canadians	47
Sub-program 3.3.1: Multiculturalism Awareness	48
Sub-program 3.3.2: Federal and Public Institutional Multiculturalism Support	48
Strategic Outcome 4: Managed migration that promotes Canadian interests and protects the health,	
safety and security of Canadians	
Program 4.1: Health Protection	
Sub-program 4.1.1: Health Screening	
Sub-program 4.1.2: Medical Surveillance Notification	
Sub-program 4.1.3: Interim Federal Health	
Program 4.2: Migration Control and Security Management	
Sub-program 4.2.1: Permanent Resident Status Documents	
Sub-program 4.2.2: Visitors Status	
Sub-program 4.2.3: Temporary Resident Permits	
Sub-program 4.2.4: Fraud Prevention and Program Integrity Protection	
Sub-program 4.2.5: Global Assistance for Irregular Migrants	
Program 4.3: Canadian Influence in International Migration and Integration Agenda	
Program 4.4: Passport	61
Program 5.1: Internal Services	63
Section III: Supplementary Information	65
Future-Oriented Statements of Operations	65
List of Supplementary Information Tables.	66
Tax Expenditures and Evaluations	67
Section IV: Organizational Contact Information	69
	70



#### **MINISTER'S MESSAGE**

As Canada's Citizenship and Immigration Minister, I am pleased to present the 2014–2015 Report on Plans and Priorities for Citizenship and Immigration Canada (CIC).

The Government of Canada is focused on creating jobs and opportunities by protecting the economy, keeping taxes low, and ensuring the health, safety and security of Canadians. Immigration remains central to that focus. The plans outlined in this report will ensure the immigration system fuels Canada's future prosperity, as we also maintain our generous family reunification and humanitarian record.

Once again this year, we plan to welcome between 240,000 and 265,000 new permanent residents to Canada, an overall admissions range that has remained consistent since 2006, and represents the highest sustained level of immigration in Canadian history.

To meet the growing needs of Canada's work force in urban and rural communities, we are welcoming more immigrants in the economic category. Our government has stressed the importance of economic immigration in helping Canada recover from the effects of the global economic downturn of 2008–2009, and expects the need for economic immigration to increase for years to come. We plan to welcome 63% of newcomers via our economic immigration programs. This includes record levels for two of our most successful and fastest-growing programs: the Canadian Experience Class and the Provincial Nominee Program.

CIC will continue to pursue transformative changes to our policies and operations, bringing more speed and flexibility to the immigration system and better linking that system with Canada's evolving economic and labour market needs. As reaffirmed in the government's most recent Speech from the Throne, these changes will culminate in the introduction of a new active recruitment model in January 2015 that will support the selection of immigrants based on the skills that Canadian employers need which will lead to economic success.

Building on our National Settlement Conference in the fall of 2013, we are planning improvements to our integration and settlement systems. A particular focus is on finding innovative ways to begin the settlement process overseas, before immigrants arrive in Canada.

We are working toward fulfilling another commitment in the Speech from the Throne: to complete reforms to the Temporary Foreign Worker Program. These reforms will ensure Canadians are considered first for available jobs and support Canadian economic interests, including international agreements and partnerships.

We will continue to move forward with our Action Plan for Faster Family Reunification, which will reunite families more quickly while reducing backlogs and improving processing times.

Our refugee program will remain one of the most generous on earth. The new asylum system that came into effect in December 2012 will continue to provide genuine refugees with timelier protection, as it curtails abuse of the system. With a large drop in asylum claims from designated countries of origin that do not normally produce refugees, we will be able to devote more resources to refugee claimants who truly need Canada's protection.

CIC's work with our international partners, particularly the United States, will remain an important focus. We will continue to work with our American partners, in particular, to make biometric information sharing a reality. Also, as part of the *Beyond the Border Action Plan*, we will be establishing a common



Canada-U.S. approach to screening travellers before they reach our shores via the Electronic Travel Authorization program, and recording the entry and exit of travellers crossing the North American borders.

The Strengthening Canadian Citizenship Act, tabled in February 2014, represents the first comprehensive reforms to the Citizenship Act in more than a generation. Once implemented, these reforms will strengthen the value of Canadian citizenship, protect against fraud, and increase efficiencies throughout the citizenship Program. They will also support the integration of new citizens and ensure they are better prepared to participate fully in Canadian life.

CIC is dedicated to ensuring our operations and client services are as modern and as efficient as possible, while maintaining program integrity. One highlight is our work to modernize the Passport Program. Following the transfer of responsibility from Foreign Affairs, Trade and Development Canada in July 2013, CIC has been working with Service Canada to modernize the passport program in order to strengthen program security and integrity, improve accessibility, and increase program efficiency.

We also recently assumed operational responsibility for International Experience Canada, a program that allows young Canadians and foreign nationals to gain travel and work experience in each other's countries for up to two years. We will undertake an examination of International Experience Canada in the context of the broader review of the Temporary Foreign Worker Program, and will increase awareness of the program among potential Canadian participants.

CIC will continue to promote an inclusive and multicultural society through public education initiatives and community engagement, and by maintaining the momentum of Canada's successful chairmanship of the International Holocaust Remembrance Alliance in 2013–2014.

As Canada's Citizenship and Immigration Minister, I am proud of these plans and certain they benefit Canadian society, Canada's economy and newcomers who wish to call Canada home.

The Honourable Chris Alexander, PC, MP Minister of Citizenship and Immigration

2

#### SECTION I: ORGANIZATIONAL EXPENDITURE OVERVIEW

## **Organizational Profile**

Minister: Chris Alexander<sup>5</sup>

**Deputy head:** Anita Biguzs

Ministerial portfolio: Citizenship, Immigration and Multiculturalism

Department: Department of Citizenship and Immigration

Special Operating Agency: Passport Canada

Statutory and Other Agencies: Citizenship Commission, Immigration and

Refugee Board of Canada<sup>6</sup>

Crown Corporation: Canadian Race Relations Foundation<sup>7</sup>

Year established: 1994

**Main legislative authorities:** Section 95 of the <u>Constitution Act, 1867</u>, the <u>Citizenship Act</u>, the <u>Immigration and Refugee Protection Act</u> (IRPA) and the <u>Canadian Multiculturalism Act</u>.

#### **Organizational Context**

#### Raison d'être

In the first years after Confederation, Canada's leaders had a powerful vision: to connect Canada by rail and make the West the world's breadbasket as a foundation for the country's economic prosperity. This vision meant quickly populating the Prairies, leading the Government of Canada to establish its first national immigration policies. Immigrants have been a driving force in Canada's nationhood and its economic prosperity—as farmers settling lands, as workers in factories fuelling industrial growth, as entrepreneurs and as innovators helping Canada to compete in the global, knowledge-based economy.

#### Responsibilities

Citizenship and Immigration Canada (CIC)<sup>9</sup> selects foreign nationals as permanent and temporary residents and offers Canada's protection to refugees. The Department develops Canada's admissibility policy, which sets the conditions for entering and remaining in Canada; it also conducts, in collaboration with its partners, the screening of potential permanent and temporary residents to protect the health, safety and security of Canadians. Fundamentally, the Department builds a stronger Canada by helping immigrants and refugees settle and integrate into Canadian society and the economy, and by encouraging and facilitating Canadian citizenship. To achieve this, CIC operates 27 in-Canada points of service and 70 points of service in 63 countries.

CIC's broad mandate is partly derived from the <u>Department of Citizenship and Immigration Act</u>. The Minister for Citizenship and Immigration Canada is responsible for the <u>Citizenship Act</u> of 1977 and shares responsibility with the Minister of Public Safety and Emergency Preparedness for IRPA, which came into force following major legislative reform in 2002. CIC and the <u>Canada Border Services Agency</u> support their respective ministers in the administration and enforcement of IRPA. These organizations work collaboratively to achieve and balance the objectives of the immigration and refugee programs.

In October 2008, responsibility for administration of the <u>Canadian Multiculturalism Act</u> was transferred to CIC from the <u>Department of Canadian Heritage</u>. Under the Act, CIC promotes the integration of

individuals and communities into all aspects of Canadian society and helps to build a stronger, more cohesive society. Jurisdiction over immigration is a shared responsibility between the federal and the provincial and territorial governments under section 95 of the *Constitution Act*, 1867.

In July 2013, the primary responsibility for the <u>Passport Program</u><sup>12</sup> was transferred from <u>Foreign Affairs</u>, <u>Trade and Development Canada (DFATD)</u><sup>13</sup> to CIC, while passport service delivery will be provided through <u>Service Canada</u>.<sup>14</sup>

In August 2013, CIC assumed the responsibility for <u>International Experience Canada (IEC)</u><sup>15</sup> from DFATD. This transfer allowed the program to better align with government priorities and labour market demands in Canada by linking IEC to other immigration programs.

#### Strategic Outcomes and Program Alignment Architecture

# Strategic Outcome 1: Migration of permanent and temporary residents that strengthens Canada's economy

Program 1.1: Permanent Economic Residents

Sub-program 1.1.1: Federal Skilled Workers

Sub-program 1.1.2: Federal Skilled Tradespersons

Sub-program 1.1.3: Quebec Skilled Workers

Sub-program 1.1.4: Provincial Nominees

Sub-program 1.1.5: Live-in Caregivers

Sub-program 1.1.6: Canadian Experience Class

Sub-program 1.1.7: Federal Business Immigrants

Sub-program 1.1.8: Quebec Business Immigrants

Program 1.2: Temporary Economic Residents

Sub-program 1.2.1: International Students

Sub-program 1.2.2: Temporary Foreign Workers

# Strategic Outcome 2: Family and humanitarian migration that reunites families and offers protection to the displaced and persecuted

Program 2.1: Family and Discretionary Immigration

Sub-program 2.1.1: Spouses, Partners and Children Reunification

Sub-program 2.1.2: Parents and Grandparents Reunification

Sub-program 2.1.3: Humanitarian and Compassionate and Public Policy Considerations

Program 2.2: Refugee Protection

Sub-program 2.2.1: Government-Assisted Refugees

Sub-program 2.2.2: Privately Sponsored Refugees

Sub-program 2.2.3: Visa Office Referred Refugees

Sub-program 2.2.4: In-Canada Asylum

Sub-program 2.2.5: Pre-removal Risk Assessment



#### Strategic Outcome 3: Newcomers and citizens participate in fostering an integrated society

Program 3.1: Newcomer Settlement and Integration

Sub-program 3.1.1: Settlement

Sub-sub-program 3.1.1.1: Language Training

Sub-sub-program 3.1.1.2: Community and Labour Market Integration Services

Sub-program 3.1.2: Grant to Quebec

Sub-program 3.1.3: Immigration Loan

Sub-program 3.1.4: Resettlement Assistance Program

Program 3.2: Citizenship for Newcomers and All Canadians

Sub-program 3.2.1: Citizenship Awareness

Sub-program 3.2.2: Citizenship Acquisition, Confirmation and Revocation

Program 3.3: Multiculturalism for Newcomers and All Canadians

Sub-program 3.3.1: Multiculturalism Awareness

Sub-program 3.3.2: Federal and Public Institutional Multiculturalism Support

# Strategic Outcome 4: Managed migration that promotes Canadian interests and protects the health, safety and security of Canadians

Program 4.1: Health Protection

Sub-program 4.1.1: Health Screening

Sub-program 4.1.2: Medical Surveillance Notification

Sub-program 4.1.3: Interim Federal Health

Program 4.2: Migration Control and Security Management

Sub-program 4.2.1: Permanent Resident Status Documents

Sub-program 4.2.2: Visitors Status

Sub-program 4.2.3: Temporary Resident Permits

Sub-program 4.2.4: Fraud Prevention and Program Integrity Protection

Sub-program 4.2.5: Global Assistance for Irregular Migrants

Program 4.3: Canadian Influence in International Migration and Integration Agenda

Program 4.4: Passport

Program 5.1: Internal Services



#### **Organizational Priorities**

Priority	<b>Type</b> <sup>i</sup>	Strategic Outcomes
Emphasizing people management	Ongoing	SO 1, 2, 3, 4—Enabling

#### Why is this a priority?

Effective human resources management in support of service to Canadians continues to be a priority for the Government of Canada. Ensuring that the Public Service maintains a workplace supportive of a work force that is productive, resilient, innovative and adaptable is essential to delivering to Canadians effective programs that fuel economic growth and the well-being of Canadians.

#### Plans for meeting the priority

CIC will continue to pursue several key strategic initiatives to contribute to this priority, including:

- implement the <u>Treasury Board Directive on Performance Management</u>; <sup>16</sup>
- continue to integrate human resources planning with corporate planning;
- continue to implement continuous improvement and broader scope initiatives resulting from the Common Human Resources Business Process project;
- support the Disability Management Initiative; 17 and
- implement the employment equity and official languages corporate action plans.

Priority	Type	Strategic Outcomes
Improving/modernizing client service	Ongoing	SO 1, 2, 3, 4—Enabling

#### **Description**

#### Why is this a priority?

It is essential that CIC builds on its progress to advance the modernization agenda and improve the client experience to maximize the performance and competitiveness of Canada's immigration program. CIC is making progress toward better managing our contact with clients by progressively offering more and more e-services. This will ensure that Canada remains competitive with other countries and attractive to potential applicants. This shift to e-services also can improve service while reducing the costs per transaction through process streamlining and automation. The Department has also continued to respond to various challenges, including large application backlogs, demands for improved efficiency and effectiveness of services, and improved program fraud detection by capitalizing on new technology and work processes.

#### Plans for meeting the priority

In accordance with the Government of Canada's strategy to align programs and services, the responsibilities of <u>Passport Program</u> and IEC have been transferred to CIC. The Department is already responsible for determining and verifying Canadian citizenship, which is a requirement to apply for a passport, and integrating the Passport Program into CIC is expected to facilitate the process.

The transition of the Passport Program to CIC was done without any service disruptions to Canadians. Now the focus is to stabilize and formalize the partnership with <a href="Employment and Social Development">Employment and Social Development</a>

<sup>&</sup>lt;sup>i</sup> Type is defined as follows: **previously committed to**—committed to in the first or second fiscal year prior to the subject year of the report; **ongoing**—committed to at least three fiscal years prior to the subject year of the report; and **new**—newly committed to in the reporting year of the Report on Plans and Priorities.



<u>Canada (ESDC)</u><sup>18</sup> and DFATD through the completion of the second Order in Council and new memorandums of understanding and service-level agreements. In parallel, significant energy and work to transform and modernize the way passports are delivered to Canadians has begun, and authorities to proceed with the modernization of the Passport Program have been approved.

IEC is intended to give Canadian and non-Canadian participants opportunities to develop a mutual understanding of other cultures through travel, life and work experiences abroad and in Canada. This cultural experience also enhances their personal and professional development, giving them a competitive edge in the job market. With the support of DFATD, CIC will propose a renewed mandate for IEC that would better align the program with government priorities and labour market considerations. The Department will examine how best to integrate IEC within CIC's program management and delivery, seeking opportunities to streamline operations and eliminate duplication of functions and processes. The move of IEC to CIC is a great opportunity to improve the client experience by taking advantage of the existing expertise within the Department and streamlining the application process for participants.

With all these changes, CIC has been moving toward an increasingly integrated, modernized and centralized working environment. The 2015 modernization goals have been well advanced and have brought about several changes to its programs and service delivery networks both in Canada and abroad. However, the use of new technology and the addition of new programs have exposed gaps in client service. The Department has placed a particular focus on client service improvement to address the issues in service delivery by establishing a client service vision and strategy.

In an effort to determine whether clients are satisfied with CIC's level of service and to evaluate the impact of efforts to improve and modernize service, CIC will conduct a client service evaluation survey. Furthermore, the Department will examine how to provide clients with a centralized channel to submit complaints, comments and compliments to help identify systemic service issues and areas needing improvement.

Upgraded technology will continue to allow CIC to provide its clients with the ease and convenience of self-service through its website, a suite of e-services and paperless processing. Recent and upcoming initiatives will enable the Department to provide clients new service delivery channels and to ensure their compatibility with different forms of technology, such as smart phones, to make services more accessible. Moreover, new technology will allow the Department to more effectively leverage the global network of expertise and distribute workload based on capacity, risk and complexity.

In particular, the Electronic Travel Authorization (eTA) system is an important innovation in the way CIC processes and manages temporary resident immigration applications, as it incorporates automated decision-making for the first time in the immigration context. The eTA program is on track for implementation in April 2015. The eTA is intended, designed and funded to be a system that is 'light-touch' and aimed at a low-risk population. It and other new and planned technologies are moving CIC in a direction that could radically shift its future approach to managing migration and screening travellers in a more efficient and client-friendly manner. Ultimately, the objective is to leverage technologies to enable greater bona fide traveller facilitation to Canada.

The need to create a new and innovative immigration system that includes a pool of skilled workers who are ready to begin employment in Canada has been identified in Canada's Economic Action Plan 2013. <sup>19</sup> A cornerstone of this modernized immigration program is the Expression of Interest (EOI) application management system which will enable active recruitment of highly skilled immigrants based on economic need. EOI will enable the Department to better respond to labour market needs, improve its ability to manage application intake and provide more timely and efficient service to clients.

Priority	Туре	Strategic Outcomes
Promoting Management Accountability and Excellence	Ongoing	SO 1, 2, 3, 4—Enabling

#### Description

#### Why is this a priority?

Strong management practices, oversight and accountability, strengthened compliance and monitoring, simplified internal rules and procedures, and improved internal services enable the Department to effectively manage its financial, human, information, assets and accommodation resources to achieve its priorities. CIC continues to build a strong, high-performing institution that is nimble, connected, engaged and ready to face new challenges.

#### Plans for meeting the priority

CIC will continue to focus on strengthening the Department's management practices and corporate infrastructure through ongoing efforts to:

- continuously improve oversight of internal services by strengthening governance practices and processes in areas such as investment planning, security, and asset, risk and project management;
- enhance the delivery of internal client services by continuing to assess service standards and measure client satisfaction;
- align CIC's Greening Government Operations activities to meet the targets in the 2013–2016 Federal Sustainable Development Strategy;
- achieve further integration of business and financial planning and reporting to support improved managerial decision making; and
- build on best practices for project management and outcomes assessment to strengthen the return on investment in projects.

#### **Risk Analysis**

CIC has a robust, integrated corporate planning and corporate risk management function. Corporate risks and broad mitigation strategies identified by senior management are used to set CIC's strategic directions and inform the development of the Integrated Corporate Plan and the Corporate Risk Profile. Risks and mitigation strategies are reviewed quarterly to ensure they remain current and effective. In 2014–2015, CIC's ongoing efforts to improve the Corporate Risk Profile will include development of key risk indicators to further assess the effectiveness of mitigation strategies in reducing the Department's risk exposure.

Risk	Risk Response Strategy	Link to Program Alignment Architecture
Program Integrity There is a risk that illegal activities or ineffective business processes could undermine the integrity of CIC's programs.  Natural Disasters/	<ul> <li>Eliminate loopholes via new policy and operational measures, as well as shared vision, priorities and protocols with external partners.</li> <li>Strengthen practices and processes to detect, deter and punish fraud.</li> <li>Reduce systemic inefficiencies.</li> <li>Endeavour to attach greater meaning and value to Canadian citizenship.</li> </ul>	<ul><li>SO 1</li><li>SO 2</li><li>SO 3</li><li>SO 4</li></ul>
Emerging Events  There is a risk that natural disasters or emerging world events could affect CIC's operations or infrastructure in ways that could overburden its program delivery system, affect its ability to deliver on commitments, and undermine the Department's and Canada's reputations.	<ul> <li>Maintain and improve security, emergency response, and business continuity plans and procedures to ensure CIC's ability to respond to unexpected events efficiently and effectively.</li> <li>Review and develop flexible policies and procedures to enable an efficient and effective response.</li> <li>Engage partners to ensure a timely and coordinated emergency response.</li> </ul>	<ul><li>SO 1</li><li>SO 2</li><li>SO 3</li><li>SO 4</li><li>Internal Services</li></ul>
Program and Service Delivery There is a risk that CIC will not be able to respond quickly and effectively to rapidly changing socio-economic and policy environments while meeting its long-term strategic and operational objectives.	<ul> <li>Continue to advance CIC's strategic agenda with the implementation of a new application management system in January 2015. The EOI system's innovative approach will make it possible to select the best candidates with the skills to succeed in Canada and create opportunities to increase the employer role in immigration. Its introduction will enable active recruitment, improve application management, prevent future backlogs and accelerate processing times for the economic stream.</li> <li>Make strategic investments in the service delivery network to better serve Canada's interests, manage growth, uphold program integrity and maintain Canada's competitive position.</li> <li>Leverage technology to move to a responsive global operational model that enables even workload distribution.</li> </ul>	<ul> <li>SO 1</li> <li>SO 2</li> <li>SO 3</li> <li>SO 4</li> <li>Internal Services</li> </ul>

#### **Partnership Management**

There is a risk that ineffective management of third-party service providers and a lack of effective partner and stakeholder engagement could undermine the achievement of CIC's strategic outcomes and Government of Canada objectives.

- Enhance partnerships with the private sector to reduce inconsistency in supports and outcomes across jurisdictions.
- Establish and maintain strong performance requirements for third-party service providers, and ensure adequate compliance monitoring and quality assurance on agreements to maintain program integrity.
- SO 1
- SO 2
- SO 3
- SO 4

In 2014–2015, CIC will continue to advance extensive changes to create a modern and dynamic immigration system. Fast and flexible, it will respond effectively to Canada's labour market needs, support reunification of families and provide protection to refugees. To deliver on these goals, CIC maintains an Integrated Risk Management Framework that it uses to develop risk management strategies and to continually identify, update and monitor risks that could potentially affect the achievement of the Department's strategic objectives.

#### Developing a more demand-driven economic immigration program

CIC's strategic directions, as well as its policies and operations, are influenced by numerous external factors such as emerging events, the Canadian and global economic, social and political contexts, and shifting migration trends.

The current global economic outlook is stable but weak, and many countries continue to struggle with persistently high levels of youth unemployment. Although population aging may generate significant demand for labour that would result in declining youth unemployment, youth unemployment will persist in developing nations without economic growth. Strong emerging economies, in addition to established immigrant-receiving countries, are beginning to compete with Canada by attracting and retaining talent. These countervailing trends make immigration flows to Canada difficult to predict.

Canada continues to face its own demographic and labour market challenges. Economic recovery has been slow at the national level with significant differences across provinces. There are signs of tightening labour markets in the western provinces now and potential labour shortages in the future. Within this context CIC must pursue policies that support economic recovery while protecting Canadian workers.

CIC will help employers find foreign workers with the appropriate skills and training more quickly. With the introduction of the EOI system in January 2015, Canada will improve application management for the economic stream, avoid future backlogs and accelerate processing times. EOI will help CIC transition from passive processing of applications in the order they are received to a system that selects in-demand people with the skills that more closely match the labour market demand, which in turn will help immigrants succeed in Canada faster than ever before. CIC will continue working with provinces and territories, as well as with employers, to ensure the new system is streamlined and addresses labour market needs. In addition, steps will be taken to ensure immigrants have the opportunity to fully participate in Canada's labour market by continuing to provide language training and advancing the Pan-Canadian Framework for the Assessment and Recognition of Foreign Qualifications.<sup>20</sup>

As outlined in the October 2013 Speech from the Throne,<sup>21</sup> and the Economic Action Plan 2014<sup>22</sup>, CIC will reform the federal Immigrant Investor Program<sup>23</sup> to better support economic growth. To protect Canadian workers, CIC will also work with ESDC on ongoing changes to the Temporary Foreign



Worker (TFW) Program to ensure that employers consider qualified Canadian citizens and permanent residents first and that the TFW Program continues to support employers in meeting their short-term or acute labour market needs as originally intended.

#### Program Integrity

Fraud prevention is an ongoing challenge in immigration and citizenship programs. CIC has implemented two acts to protect program integrity in recent years. The <u>Protecting Canada's Immigration System Act</u> has made it easier to prosecute smugglers and deter participation in human smuggling activities. The <u>Faster Removal of Foreign Criminals Act</u> limits the review mechanisms for foreign nationals and permanent residents who are inadmissible on such grounds as serious criminality. It also provides for the denial of temporary resident status to foreign nationals based on national or public interest or to avoid harming Canada's international reputation. But as program integrity is strengthened, unscrupulous individuals develop more sophisticated means of gaining illegal entry to Canada. CIC will strengthen program integrity by eliminating loopholes, deterring and punishing fraud, and reducing systemic inefficiencies.

In 2014–2015 specific actions will be taken to attach even greater meaning and value to Canadian citizenship. Citizenship is devalued by those who do not intend to establish in Canada, including citizens of convenience. The Government of Canada introduced comprehensive reforms to the <u>Citizenship Act</u> in Bill C-24, <u>Strengthening Canadian Citizenship Act</u> to ensure those who receive citizenship have a genuine attachment to Canada and are prepared to exercise the responsibilities of citizenship.

#### Natural Disasters/Emerging Events

CIC must be prepared to respond in emergencies, both domestically and abroad. International crises lead to unpredictable migration flows that may require Canada's intervention and specialized supports for resettlement. Security risks like terrorism constantly threaten Canadians' health and safety, and the flow of goods and people, public confidence, and international relationships. Therefore, the Department will work to maintain and improve its emergency response plans and procedures to respond efficiently and effectively to reduce the impact on operations when emergencies arise. CIC will continue to review and develop flexible policies and procedures to ensure a timely and coordinated emergency response for unexpected world events that could affect CIC's program delivery.

#### Program and Service Delivery

CIC continues to execute a dynamic, evolving strategic agenda. Since 2006, CIC has embarked on one of the most ambitious reform agendas in its history. By leveraging technology, CIC is moving from a paper-based and overseas mission-centric network to a responsive and competitive global operational model that distributes the workload evenly. Many parts of the agenda have already been put in place. For example, Ministerial Instructions<sup>24</sup> have been introduced to better and more quickly align immigration with Canada's evolving needs; over the past several years the number of avenues for economic immigrants has increased with the introduction of the Canadian Experience Class and the FSTP; and clients are able to access improved self-service options through integrated voice response and CIC's website. While these efforts have gone a long way toward modernizing and strengthening the immigration system, there is still much to be done in terms of implementing new initiatives, such as the online eTA system, and identifying opportunities to streamline and update current processes. Sound project management practices are in place to manage all of these changes and ensure that clients will continue to benefit from the full suite of CIC's programs and services, from visitor visas to citizenship renewals, during this transition.



#### Partnership Management

Provinces, territories, other federal government departments, service provider organizations and other public stakeholders are active participants in the success of Canada's immigration continuum. Together with provinces and territories, CIC will advance the shared Federal-Provincial-Territorial Vision Action Plan<sup>25</sup> announced in November 2012 to improve outcomes and to share the benefits of immigrations across the country. The complexity of the immigration and settlement systems means that decisions made by CIC or any of its partners or stakeholders can significantly affect relationships, performance results and the ability to meet objectives for all stakeholders. Yet, the private sector (academics, service providers, non-governmental organizations) offers an untapped opportunity to reduce inconsistent supports and outcomes across jurisdictions. Over the coming year, CIC will explore ways to leverage these partnerships, for example, opportunities for collaborative work with employers and community partners to enhance program efficiencies and immigrant outcomes.

In ever-changing external and internal environments with finite resources, rapid technological change and growing public scrutiny, CIC faces an increasing demand to become even better at anticipating and managing risks, both within the Department and for Canadians. CIC must remain diligent in effectively managing its resources to achieve its strategic outcomes and operational objectives, while minimizing exposure to a variety of risks.

# **Planned Expenditures**

## **Budgetary Financial Resources (Planned Spending—dollars)**

2014–2015	2014–2015	2015–2016	2016–2017
Main Estimates	Planned Spending	Planned Spending	Planned Spending
1,385,441,063	1,385,441,063	1,345,625,313	1,320,501,091

## **Human Resources (Full-time equivalents—FTEs)**

2014–2015	2015–2016	2016–2017
5,886	5,599	5,513

## **Budgetary Planning Summary for Strategic Outcomes and Programs (dollars)**

Strategic Outcomes, Programs and Internal Services	2011–2012 Expenditures	2012–2013 Expenditures	2013–2014 Forecast Spending	2014– 2015 Main Estimates	2014–2015 Planned Spending	2015–2016 Planned Spending	2016–2017 Planned Spending
Strategic Outco	ome 1: Migration o	f permanent and	temporary reside	nts that strens	gthens Canada's	seconomy	
1.1 Permanent Economic Residents	36,541,121	40,200,532	90,013,017	80,799,944	80,799,944	43,027,060	32,305,414
1.2 Temporary Economic Residents	23,659,011	20,617,661	27,139,625	34,918,556	34,918,556	36,687,258	38,482,722
Strategic Outcome 1 Subtotal	60,200,132	60,818,193	117,152,642	115,718,500	115,718,500	79,714,318	70,788,136



Strategic Outcomes, Programs and Internal Services	2011–2012 Expenditures	2012–2013 Expenditures	2013–2014 Forecast Spending	2014–2015 Main Estimates	2014–2015 Planned Spending	2015–2016 Planned Spending	2016–2017 Planned Spending
Strategic Outcompersecuted	ne 2: Family and	humanitarian m	igration that reuni	ites families and	offers protec	tion to the disp	placed and
2.1 Family and Discretionary Immigration	45,110,237	48,674,101	47,346,082	46,863,229	46,863,229	45,783,649	45,124,845
2.2 Refugee Protection	33,433,739	30,301,402	37,558,237	35,205,049	35,205,049	34,394,036	33,899,124
Strategic Outcome 2 Subtotal	78,543,976	78,975,503	84,904,319	82,068,278	82,068,278	80,177,685	79,023,969

Strategic Outcomes, Programs and Internal Services	2011–2012 Expenditures	2012–2013 Expenditures	2013–2014 Forecast Spending	2014–2015 Main Estimates	2014–2015 Planned Spending	2015–2016 Planned Spending	2016–2017 Planned Spending
Strategic Outcon	ne 3: Newcomers	and citizens parti	cipate in foster	ing an integrate	d society		
3.1 Newcomer Settlement and Integration	966,045,346	950,739,681	993,741,894	1,002,954,353	1,002,954,353	1,002,435,931	1,001,875,472
3.2 Citizenship for Newcomers and All Canadians	49,352,898	46,583,524	57,881,491	109,789,678	109,789,678	96,780,242	93,113,168
3.3 Multicultur- alism for Newcomers and All Canadians	21,051,465	15,120,234	14,625,165	13,208,032	13,208,032	13,100,065	13,034,179
Strategic Outcome 3 Subtotal	1,036,449,709	1,012,443,439	1,066,248,550	1,125,952,063	1,125,952,063	1,112,316,238	1,108,022,819

Strategic Outcomes, Programs and Internal Services	2011–2012 Expenditures	2012–2013 Expenditures	2013–2014 Forecast Spending	2014–2015 Main Estimates	2014–2015 Planned Spending	2015–2016 Planned Spending	2016–2017 Planned Spending
Strategic Outco Canadians	ome 4: Managed	migration that p	romotes Canadi	an interests and	protects the hea	lth, safety and se	ecurity of
4.1 Health Protection	92,337,565	59,616,808	63,826,810	58,356,894	58,356,894	58,325,951	58,218,922
4.2 Migration Control and Security Management	66,771,311	76,410,491	86,991,026	84,966,649	84,966,649	84,402,341	87,100,571
4.3 Canadian Influence in International Migration and Integration Agenda	3,101,193	3,282,924	3,207,946	8,156,032	8,156,032	8,010,725	7,922,053
4.4 Passport*		I	(182,940,185)	(254,192,238)	(254,192,238)	(236,497,778)	(247,458,511)
Strategic Outcome 4 Subtotal	162,210,069	139,310,223	(28,914,403)	(102,712,663)	(102,712,663)	(85,758,761)	(94,216,965)
Internal Services Subtotal	246,086,861	231,778,110	256,000,758	164,414,885	164,414,885	159,175,833	156,883,132
Total	1,583,490,747	1,523,325,468	1,495,391,866	1,385,441,063	3 1,385,441,063	1,345,625,313	1,320,501,091

<sup>\*</sup> Includes revenues credited to the vote. In certain situations Parliament authorizes departments or agencies, such as Passport Canada, to spend revenues generated from their operations. These revenues are presented in the planned spending figures. The Passport function was transferred to CIC from DFATD effective July 2, 2013.

Planned spending decreases by \$40 million in 2015–2016, primarily due to reductions in the return of fees for terminated applications. Planned spending for 2016–2017 declines by \$25 million, due to further reductions in the return of fees for terminated applications and planned reductions in funding related to the Toronto 2015 Pan Am/Parapan Am Games and the eTA system.

# Alignment to Government of Canada Outcomes

#### 2014–2015 Planned Spending by Whole-of-Government-Framework Spending Area (dollars)

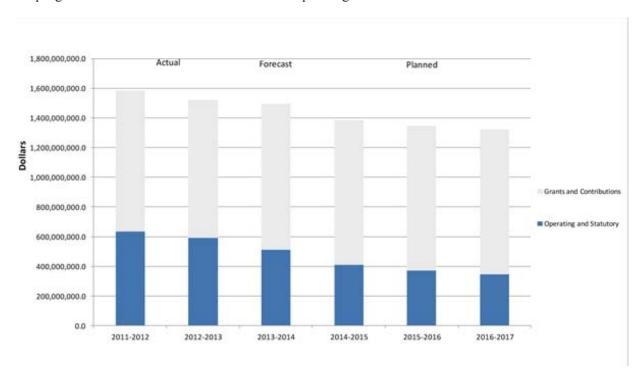
Strategic Outcome	Program	Spending Area	Government of Canada Outcome	2014–2015 Planned Spending
1: Migration of permanent and temporary	1.1 Permanent Economic Residents	Economic Affairs	Strong Economic Growth	80,799,944
residents that strengthens Canada's economy	1.2 Temporary Economic Residents	Economic Affairs	Strong Economic Growth	34,918,556
2: Family and humanitarian migration that	2.1 Family and Discretionary Immigration	Social Affairs	A diverse society that promotes linguistic duality and social inclusion	46,863,229
reunites families and offers protection to the displaced and persecuted	2.2 Refugee Protection	International Affairs	A safe and secure world through international engagement	35,205,049
3: Newcomers and citizens participate in fostering an	3.1 Newcomer Settlement and Integration	Social Affairs	A diverse society that promotes linguistic duality and social inclusion	1,002,954,353
integrated society	3.2 Citizenship for Newcomers and All Canadians	Social Affairs	A diverse society that promotes linguistic duality and social inclusion	109,789,678
	3.3 Multiculturalism for Newcomers and All Canadians	Social Affairs	A diverse society that promotes linguistic duality and social inclusion	13,208,032
4: Managed migration that promotes Canadian	4.1 Health Protection	Social Affairs	Healthy Canadians	58,356,894
interests and protects the health, safety and security	4.2 Migration Control and Security Management	Social Affairs	A safe and secure Canada	84,966,649
of Canadians	4.3 Canadian Influence in International Migration and Integration Agenda	International Affairs	A safe and secure world through international engagement	8,156,032
	4.4 Passport	International Affairs	A safe and secure world through international engagement	(254,192,238)

**Total Planned Spending by Spending Area (dollars)** 

Spending Area	Total Planned Spending
Economic Affairs	115,718,500
Social Affairs	1,316,138,835
International Affairs	(210,831,157)
Government Affairs	-

#### **Departmental Spending Trend**

For the 2014–2015 fiscal year, CIC plans to spend \$1,385.4 million to achieve the results expected from its programs. The chart below illustrates CIC's spending trend from 2011–2012 to 2016–2017.



Overall, the Department's planned spending will decrease from current levels to \$1,320.5 million in 2016–2017. This decrease is largely due to declining statutory funding to return fees for terminated applications. During this period, spending also decreases as a result of planned reductions in funding for the Toronto 2015 Pan Am/Parapan Am Games and the eTA system.

#### **Estimates by Vote**

For information on CIC's organizational appropriations, please see the <u>2014–2015 Main Estimates</u> <u>publication</u>.<sup>26</sup>

## **Contribution to the Federal Sustainable Development Strategy**

The <u>2013–2016 Federal Sustainable Development Strategy (FSDS)</u>, <sup>27</sup> tabled on November 4, 2013, guides the Government of Canada's 2013–2016 sustainable development activities. The FSDS articulates Canada's federal sustainable development priorities for a period of three years, as required by the <u>Federal Sustainable Development Act</u>.

CIC contributes to Theme IV—Shrinking the Environmental Footprint—Beginning with Government as denoted by the visual identifier below.



These contributions are components of the following programs and sub-programs and are further explained in Section II under <u>Program 5.1, Internal Services</u>.

CIC also ensures that its decision-making process includes consideration of the FSDS goals and targets through a strategic environmental assessment (SEA), when necessary. CIC has developed a Risk-Based Triage Scan Tool that is used for all new policy and program proposals and, when necessary, an SEA is undertaken. An SEA for policy, plan or program proposals includes an analysis of the impacts of the proposal on the environment, including the FSDS goals and targets. The results of SEAs are made public when an initiative is announced or approved, demonstrating that environmental factors were integrated into the decision-making process.

For additional details on CIC's activities to support sustainable development, please see <u>Section II</u> of this RPP and <u>CIC's sustainable development page</u>. For complete details on the FSDS, please see the <u>FSDS</u> Web site.

# SECTION II: ANALYSIS OF PROGRAMS BY STRATEGIC OUTCOME

This section describes the four strategic outcomes of Citizenship and Immigration Canada (CIC), reflecting the long-term results that the programs are designed to achieve. The program descriptions and the information regarding benefits to Canadians outline how respective programs support the strategic outcomes. The section also provides details on each program, such as the expected results, performance indicators, targets, planning highlights, and the related financial and non-financial resources. The systematic collection, interpretation and analysis of performance measurement results is a key annual activity and enables the Department to report on expected results through the Departmental Performance Report and to broadly use performance information across the organization to inform decision making.

# Strategic Outcome 1: Migration of permanent and temporary residents that strengthens Canada's economy

CIC plays a significant role in fostering Canada's economic development. By promoting Canada as a destination of choice for innovation, investment and opportunity, CIC encourages talented individuals to come to Canada and to contribute to our prosperity. Canada's immigration program is based on non-discriminatory principles—foreign nationals are assessed without regard to race, nationality, ethnic origin, colour, religion or gender. Those who are selected to immigrate to Canada have the skills, education, language competencies and work experience to make an immediate economic contribution.

CIC's efforts, whether through policy and program development or processing applications for the Federal Skilled Workers Program, the Quebec Skilled Workers Program, the Provincial Nominees Program or other programs, attract thousands of qualified permanent residents each year. Under the 2008 amendments to IRPA the Minister for Citizenship and Immigration Canada has the authority to issue instructions establishing priorities for processing certain categories of applications. In that regard, the Department analyses and monitors its programs to ensure they are responsive to emerging labour market needs.

CIC also facilitates the hiring of foreign nationals by Canadian employers on a temporary basis and implements a number of initiatives to attract and retain international students.

#### **Benefits for Canadians**

Immigration continues to have a significant influence on Canadian society and economic development. Permanent residents who arrive in Canada every year enhance Canada's social fabric, contribute to labour market growth and strengthen the economy. Changes that modernize and improve the immigration system not only strengthen the integrity of the Permanent Economic Residents Program but also benefit Canada by targeting skills Canadian employers need and admitting qualified individuals more quickly.

Temporary foreign workers help generate growth for a number of Canadian industries by meeting short-term and acute needs in the labour market that are not easily filled by the domestic labour force. International students contribute economically as consumers and enrich the fabric of Canadian society through their diverse experiences and talents. Some temporary workers and international students represent a key talent pool to be retained as immigrants.

Performance Indicator	Target	Date to be Achieved
Rank within the Organization for Economic Co-operation and Development of employment rate for all immigrants	≤ 5	End of each Calendar Year

#### Canada's Immigration Plan for 2014

The immigration levels set out in Canada's immigration plan for 2014 reflect the important role of immigration in supporting Canada's economic growth and prosperity. In addition, the plan fulfils key objectives of IRPA—to reunite families and uphold Canada's international legal obligations. Further details can be found in the *Annual Report to Parliament on Immigration 2013*.<sup>30</sup>

Plan	Туре	Low	High	Target
	Federal Skilled Workers (including Federal Skilled Tradespersons)	41,500	47,800	47,300
	Canadian Experience Class	14,000	15,000	15,000
	Live-in Caregivers	14,400	17,500	17,500
Faanamia	Federal Business Immigrants	6,000	7,400	6,000
Economic	Quebec Business Immigrants	5,000	5,500	5,300
	Quebec Skilled Workers	26,000	27,000	26,600
	Provincial Nominees	44,500	47,000	46,800
	Economic Total	151,400	167,200	164,500
	Percentage Mix	63.1%	63.1%	63.0%
	Spouses, Partners and Children (includes Public Policy)	45,000	48,000	48,000
Family	Parents and Grandparents	18,000	20,000	20,000
Family	Family Total	63,000	68,000	68,000
	Percentage Mix	26.3%	25.7%	26.1%
	Protected Persons in Canada	7,500	8,000	7,500
	Dependants Abroad	3,500	4,000	3,500
	Government-assisted Refugees	6,900	7,200	7,100
	Visa Office Referred Refugees	400	500	500
Humanitarian	Privately Sponsored Refugees	4,500	6,500	6,300
numamitarian	Public Policy—Federal Resettlement Assistance	200	300	300
	Public Policy—Other	100	200	200
	Humanitarian and Compassionate	2,500	3,000	3,000
	Humanitarian Total	25,600	29,700	28,400
	Percentage Mix	10.7%	11.2%	10.9%
	Permit Holders	0	100	100
	OVERALL	240,000	265,000	261,000

#### **Program 1.1: Permanent Economic Residents**

Rooted in objectives outlined in the <u>Immigration and Refugee Protection Act</u> (IRPA), the focus of this program is on the selection and processing of immigrants who can support the development of a strong and prosperous Canada, in which the benefits of immigration are shared across all regions of Canada. The acceptance of qualified permanent residents helps the government meet its economic objectives, such as building a skilled work force, addressing immediate and longer-term labour market needs, and supporting national and regional labour force growth. The selection and processing involve the granting of permanent residence to qualified applicants, as well as the refusal of unqualified applicants.

**Budgetary Financial Resources (dollars)** 

2014–2015	2014–2015	2015–2016	2016–2017
Main Estimates	Planned Spending	Planned Spending	Planned Spending
80,799,944	80,799,944	43,027,060	

Planned spending declines in 2015–2016 and future years due to reductions in the estimated return of fees for terminated applications.

**Human Resources (FTEs)** 

2014–2015	2015–2016	2016–2017
304	293	287

#### **Performance Measurement**

<b>Expected Results</b>	Performance Indicators	Targets	Date to be Achieved
The benefits of immigration	Percentage of new permanent residents who land	> 50%	End of each
are shared across all regions	outside of the Montréal, Toronto and Vancouver		Calendar Year
of Canada	census metropolitan areas (CMAs)		
Economic immigrants	Employment earnings relative to the Canadian	100%	Calendar Year 2020
support the long-term	average, five years after landing		
economic goals of Canada	Percentage growth in labour force attributed to	> 42%	End of each
	economic migration		Calendar Year

#### **Planning Highlights**

- Manage application intake, wait times and inventories while improving responsiveness to labour market conditions and attaining targeted economic objectives through the use of <u>Ministerial</u> <u>Instructions</u>, where appropriate.
- Proceed toward the January 2015, launch of the Expression of Interest (EOI) system, which will
  contribute to a fast, flexible, labour market-responsive immigration system that meets employer
  needs: Identified as a priority in the October 2013 <a href="Speech from the Throne">Speech from the Throne</a>, EOI is not a new
  immigration program but enables active recruitment and faster processing in economic
  immigration categories.
- Drawing on the example of systems successfully used in Australia and New Zealand, the EOI
  model prescreens candidates for skilled immigration and invites applications only from top
  candidates whose skills best meet the country's economic needs.
- To strengthen the immigration system's labour market responsiveness, EOI gives employers a greater role in the recruitment, assessment and selection of skilled immigrants. CIC is partnering with <a href="Employment and Social Development Canada">Employment and Social Development Canada</a> (ESDC) to allow employers—as part of ESDC's modernization efforts—to effectively source EOI candidates through its Job Bank. Candidates will receive job postings tailored to their skills and employers will receive information regarding the candidates with skills that they need. In addition, CIC will work with

the private sector, particularly existing job sites, to facilitate as many opportunities as possible for EOI candidates to be identified by employers.

- In the coming months, EOI will be the subject of a concerted outreach campaign by CIC and the provinces and territories to gain employer perspectives on system design and implementation and ensure prospective immigrants, employers and other stakeholders are able to make best use of the system at launch. CIC will also work with ESDC on labour market information to inform future sets of Ministerial Instructions and the EOI application management system.
- As a result, the launch of EOI will move Canada from the passive receipt of skilled immigrant applications to an active approach to recruitment and up-front screening, complemented by faster application processing times to ensure labour market demand is met.

#### **Sub-program 1.1.1: Federal Skilled Workers**

The Federal Skilled Workers Program is the Government of Canada's main selection system for skilled immigration. The goal of the program is to select highly skilled immigrants who will make a long-term contribution to Canada's national and structural labour market needs, in support of a strong and prosperous Canadian economy. The program uses a points system to identify prospective immigrants with the ability to economically establish in Canada, based on their human capital (education, skilled work experience, language skills, etc.), with a minimum language threshold and a third-party foreign educational credential assessment prior to application. The selection and processing involve the granting of permanent residence to qualified applicants, as well as the refusal of unqualified applicants.

**Budgetary Financial Resources (dollars)** 

2014–2015	2015–2016	2016–2017
Planned Spending	Planned Spending	Planned Spending
61,284,746	23,961,430	13,514,129

Planned spending declines in 2015–2016 and future years due to reductions in the estimated return of fees for terminated applications.

#### **Human Resources (FTEs)**

2014–2015	2015–2016	2016–2017
127	123	120

#### **Performance Measurement**

<b>Expected Result</b>	Performance Indicators	Targets	Date to be Achieved
Federal skilled workers	FSW principal applicants' incidence of	+ 15%	Calendar Year 2020
(FSWs) support the long-term	employment relative to the Canadian		
economic goals of Canada	average, five years after landing		
	Percentage of FSWs earning at or above the	≥ 35%	Calendar Year 2020
	Canadian average, five years after landing		
	Rate of social assistance for FSW principal	≤ 5%	Calendar Year 2020
	applicants, five years after landing		

#### **Planning Highlights**

• Maintain monitoring and assessment of the Federal Skilled Workers Program to ensure it continues to select the skilled immigrants who are the most likely to succeed and fully realize their potential in the Canadian economy, and to ensure the program's successful integration into the future EOI application intake system to be launched in 2015.



#### **Sub-program 1.1.2: Federal Skilled Tradespersons**

The Federal Skilled Tradespersons Program (FSTP)<sup>31</sup> is intended to attract skilled tradespersons needed to meet labour demands in specific industries across the country and who want to become permanent residents based on being qualified in a skilled trade. In contrast with the Federal Skilled Workers Program's points-based selection, the FSTP operates on a streamlined pass/fail basis with four mandatory criteria including: a minimum language threshold; a valid offer of employment in Canada or a certificate of qualification from a province or territory in a qualifying skilled trade; at least two years of work experience in the occupation within the last five years; and meeting the employment requirements set out in the National Occupational Classification system. The selection and processing involve the granting of permanent residence to qualified applicants, as well as the refusal of unqualified applicants.

**Budgetary Financial Resources (dollars)** 

2014–2015 Planned Spending	2015–2016 Planned Spending	2016–2017 Planned Spending
		1 3
212,507	207,611	204,625

**Human Resources (FTEs)** 

2014–2015	2015–2016	2016–2017
2	2	2

#### **Performance Measurement**

<b>Expected Result</b>	Performance Indicators	Targets	Date to be Achieved
Federal skilled	FST principal applicants' incidence of	To be determined	TBD—once data for
tradespersons (FSTs)	employment relative to the Canadian	(TBD)—once data	sufficient years since
support the long-term	average, five years after landing	for sufficient years	landing is available
economic goals of		since landing is	
Canada		available	
	Percentage of FSTs earning at or above	TBD—once data for	TBD—once data for
	the Canadian average, five years after	sufficient years since	sufficient years since
	landing	landing is available	landing is available
	Rate of social assistance for FST	TBD—once data for	TBD—once data for
	principal applicants, five years after	sufficient years since	sufficient years since
	landing	landing is available	landing is available

#### **Planning Highlight**

 Maintain monitoring and assessment of the FSTP to assess whether it attracts and/or helps retain skilled workers to address regional labour shortages and strengthen Canada's economy, and that the program can successfully integrate into the future EOI application intake system to be launched in 2015.

#### **Sub-program 1.1.3: Quebec Skilled Workers**

The <u>Canada-Québec Accord relating to Immigration and Temporary Admission of Aliens</u><sup>32</sup> specifies that the province of Quebec is solely responsible for the selection of applicants destined to the province of Quebec. Federal responsibility under the Accord is to assess an applicant's admissibility and to issue permanent resident visas. The Quebec Skilled Workers (QSW) Program uses specific criteria to identify immigrants with the human capital and skills needed to economically establish in Quebec. Similar to the Federal Skilled Workers Program, the QSW program assesses applicants according to their age, education, work experience, language proficiency (in French) and enhanced settlement prospects (previous education or work experience in Canada, or a confirmed job offer). The selection and processing involve the granting of permanent residence to qualified applicants, as well as the refusal of unqualified applicants.

**Budgetary Financial Resources (dollars)** 

2014–2015	2015–2016	2016–2017
Planned Spending	Planned Spending	Planned Spending
4,342,021	4,241,994	4,180,954

**Human Resources (FTEs)** 

=======================================				
2014–2015	2015–2016	2016–2017		
39	38	37		

#### **Performance Measurement**

Expected Result	Performance Indicators	Targets	Date to be Achieved
Quebec-selected skilled workers	QSW principal applicants' incidence	TBD	End of each
(QSWs) contribute to the growth of	of employment, in Quebec, relative to		Calendar Year
the labour force of the province	the province's average, five years after		
	landing		
Successful QSW applicants are	Number of admissions to Quebec	26,000-	End of each
admitted to Quebec		27,000	Calendar Year

#### **Planning Highlight**

• Continue to support the Government of Quebec with the processing of skilled workers selected by that province for permanent residence, in support of its economic goals for immigration.

#### **Sub-program 1.1.4: Provincial Nominees**

The Provincial Nominees Program supports the Government of Canada's objective for the benefits of immigration to be shared across all regions of Canada. Bilateral immigration agreements are in place with all provinces and territories except Nunavut and Quebec, conferring on their governments the authority to identify and nominate for permanent residence immigrants who will meet local economic development and regional labour market needs, and who wish to settle in that specific province or territory. As part of the nomination process, provincial and territorial governments assess the skills, education and work experience of prospective candidates to ensure that nominees can make an immediate economic contribution to the nominating province or territory. CIC retains the final selection authority and verifies that nominees can economically establish in Canada and meet all admissibility requirements before issuing permanent resident visas. The selection and processing involve the granting of permanent residence to qualified applicants, as well as the refusal of unqualified applicants.

ii The relationship with Quebec is governed under the Canada-Quebec Accord.

**Budgetary Financial Resources (dollars)** 

2014–2015	2015–2016	2016–2017
Planned Spending	Planned Spending	Planned Spending
5,261,536	5,140,327	5,066,360

#### **Human Resources (FTEs)**

2014–2015	2015–2016	2016–2017
48	46	45

#### **Performance Measurement**

<b>Expected Result</b>	Performance Indicators	Targets	Date to be Achieved
Provincial nominees (PNs)	Percentage of PN principal applicants earning at	≥ 25%	Calendar Year 2020
support the long-term	or above the Canadian average, five years after		
economic goals of Canada	landing		
PNs support the long-term	PN principal applicants' incidence of	≥ + 10%	Calendar Year 2020
economic goals of the	employment, in their province or territory of		
province or territory of	nomination, relative to that province or		
nomination	territory's incidence of employment earnings,		
	five years after landing		
PNs contribute to the shared	Percentage of PNs landing outside of Toronto	≥ 90%	Calendar Year 2015
benefits of immigration in	and Vancouver CMAs (excludes Quebec and		
regions of Canada	QSWs)		

#### **Planning Highlight**

Continue working with the provinces and territories to ensure that the Provincial Nominees
Program is focused on meeting economic and regional labour market needs, and is underpinned
by a strong management and accountability framework. The renewal of federal-provincialterritorial agreements will help to further define the roles and responsibilities of federal and
provincial/territorial governments in overseeing the program and ensure a strong governance
structure.

#### **Sub-program 1.1.5: Live-in Caregivers**

The Live-in Caregivers Program (LCP) allows persons residing in Canada to employ qualified foreign workers in private residences to provide care for children, elderly persons or persons with a disability. Eligible applicants come to Canada as temporary foreign workers, subject to their employer obtaining a neutral or positive labour market opinion (LMO) from ESDC. The LMO considers whether a Canadian or permanent resident is available and the wage and working conditions being offered. The critical component of the program distinguishing it from the general pool of temporary foreign workers is the requirement for the caregiver to reside in their place of employment. The program is also unique in that foreign workers arriving in Canada under the program are eligible to apply for permanent residence after two years or 3,900 hours of full-time employment within four years of their arrival in Canada. They are granted permanent residence as part of the live-in caregiver category of the Economic Class, with established room under the annual levels plan. The selection and processing involve the granting of permanent residence to qualified applicants, as well as the refusal of unqualified applicants.

**Budgetary Financial Resources (dollars)** 

2014–2015	2015–2016	2016–2017
Planned Spending	Planned Spending	Planned Spending
5,551,781	5,423,886	5,345,839



**Human Resources (FTEs)** 

2014–2015	2015–2016	2016–2017
50	48	47

#### **Performance Measurement**

Expected Result	Performance Indicators	Targets	Date to be Achieved
Successful live-in caregiver permanent	Number of admissions	14,400–17,500	End of each Calendar
resident applicants and their family			Year
members are admitted to Canada			

#### **Planning Highlight**

• Increased admissions for LCP under the 2014 levels plan will help to mitigate backlog pressures for this program.

## Sub-program 1.1.6: Canadian Experience Class

The Canadian Experience Class (CEC) was introduced in 2008 as a path to permanent residence for those with eligible work experience in Canada, usually obtained as a result of temporary residence as a foreign worker or international student. The program is complementary to the Federal Skilled Workers Program but uses simplified criteria, including eligible skilled Canadian work experience and a minimum level of proficiency in English or French. The program provides a streamlined and usually faster route to permanent residence for those who have already established themselves in skilled work in Canada. This allows Canada to retain talented workers who have already contributed to the Canadian economy. The selection and processing involve the granting of permanent residence to qualified applicants, as well as the refusal of unqualified applicants.

**Budgetary Financial Resources (dollars)** 

2014–2015	2015–2016	2016–2017
Planned Spending	Planned Spending	Planned Spending
2,429,081	2,373,122	2,338,974

**Human Resources (FTEs)** 

2014–2015	2015–2016	2016–2017
22	21	21

#### **Performance Measurement**

<b>Expected Result</b>	Performance Indicators	Targets	Date to be Achieved
Temporary residents	CEC principal applicants' incidence of	TBD in 2015 when	TBD
transition to permanent	employment relative to the Canadian	baseline is available	
residence in support of	average, five years after landing		
the long-term	Percentage of CEC principal applicants	TBD in 2015 when	TBD
economic goals of	with employment earnings at or above the	baseline is available	
Canada	Canadian average, five years after landing		
	Rate of social assistance for CEC principal	TBD in 2015 when	TBD
	applicants, five years after landing	baseline is available	

#### **Planning Highlight**

 Ongoing monitoring and assessment of the CEC to improve the program so that it continues to attract top-quality candidates with diverse skill sets, and can successfully integrate into the future EOI application intake system to be launched in 2015. A Management Response and Action Plan will be developed in response to the findings of the CEC evaluation to be completed in 2014– 2015.

## **Sub-program 1.1.7: Federal Business Immigrants**

This program admits to Canada those with the experience and skills to support, through their investment, entrepreneurship or self-employment, the development of a strong and prosperous economy. Immigrant investors bring business capital to Canada while entrepreneurs contribute to economic development through enterprise and employment creation. Self-employed persons hold the intention and ability to be self-employed in Canada in such fields as athletics, cultural activities and farming, thereby making a contribution to specified activities in our economy. The selection and processing involve the granting of permanent residence to qualified applicants, as well as the refusal of unqualified applicants.

**Budgetary Financial Resources (dollars)** 

2014–2015	2015–2016	2016–2017
Planned Spending	Planned Spending	Planned Spending
1,154,040	1,127,454	

**Human Resources (FTEs)** 

Tumun Resources (T 125)				
	2014–2015	2015–2016	2016–2017	
	11	10	10	

#### **Performance Measurement**

Expected Result	Performance Indicators	Targets	Date to be Achieved
Successful applicants to the Federal Business	Number of admissions	6,000-7,400	End of each Calendar
Immigrants Program are admitted to Canada			Year

#### **Planning Highlight**

• Reform Canada's immigrant investor programs to ensure that immigrant investors contribute more effectively to the Canadian economy in exchange for a pathway to citizenship.

#### **Sub-program 1.1.8: Quebec Business Immigrants**

The <u>Canada-Quebec Accord</u> specifies that the province of Quebec is solely responsible for the selection of applicants destined to the province of Quebec. Federal responsibility under the Accord is to assess an applicant's admissibility and issue permanent resident visas. This program seeks to attract experienced investors, entrepreneurs and self-employed persons to the province of Quebec, to support the development of a strong and prosperous economy in Quebec. The selection and processing involve the granting of permanent residence to qualified applicants, as well as the refusal of unqualified applicants.

**Budgetary Financial Resources (dollars)** 

2014–2015	2015–2016	2016–2017
Planned Spending	Planned Spending	Planned Spending
564,233	551,236	543,303

**Human Resources (FTEs)** 

=======================================				
2014–2015	2015–2016	2016–2017		
5	5	5		

#### **Performance Measurement**

Expected Result	Performance Indicators	Targets	Date to be Achieved
Successful Quebec-selected Business	Number of admissions	5,000-5,500	End of each Calendar
Immigrant applicants are admitted to Quebec	destined to Quebec		Year



## **Planning Highlight**

• Continue to work with the Government of Quebec to promote program development that supports Canada's economic goals for immigration, and to reduce backlogs of Quebec-approved applications awaiting final approval at CIC, consistent with Quebec's levels targets.

## **Program 1.2: Temporary Economic Residents**

Rooted in objectives outlined in IRPA, the focus of this program is to establish and apply the rules governing entry into Canada of temporary foreign workers and international students. Temporary economic migration enhances Canada's trade, commerce, cultural, educational and scientific activities, in support of our overall economic and social prosperity. The selection and processing involve the issuance of temporary resident visas, work permits and study permits to qualified applicants, as well as the refusal of unqualified applicants.

**Budgetary Financial Resources (dollars)** 

2014-2015	2014–2015	2015–2016	2016–2017
Main Estimates	Planned Spending	Planned Spending	Planned Spending
34,918,556	34,918,556	36,687,258	38,482,722

Planned spending increases over the planning period as resources for volume demands are shifted from other programs.

**Human Resources (FTEs)** 

2014–2015	2015–2016	2016–2017
320	320	324

#### **Performance Measurement**

<b>Expected Result</b>	Performance Indicators	Targets	Date to be Achieved
Qualified temporary foreign workers	Number of temporary foreign worker	213,573	End of each
enter Canada	entries		Calendar Year
Qualified international students enter	Number of foreign student entries	120,000	End of each
Canada in support of Canada's goals	_	(Historical	Calendar Year
for international education		data)	

## **Planning Highlight**

• Continue preparation for immigration-related matters for the Toronto 2015 Pan Am/Parapan Am Games.

#### **Sub-program 1.2.1: International Students**

CIC supports a range of goals for immigration by managing the entry of international students to Canada. International students contribute to Canada's educational and international competitiveness, and strengthen our educational institutions. International students are selected by these institutions according to their criteria, and CIC validates their presence in Canada to work and study by issuing study permits and, where necessary, visas, which allow them to obtain a Canadian education. CIC is responsible for ensuring that the proper documentation, financial and security requirements are met, including the bona fides, or honest intentions, of all applicants. In order to provide the opportunity of the benefit of Canadian work experience, work permits are issued to qualified international students under CIC's On-Campus, Off-Campus and Co-op/Internship Work Permit components. Students who want to work in Canada after graduation can apply for a work permit under the Post-Graduation Work Permit (PGWP) component, which allows them to gain up to three years of valuable Canadian work experience. Some PGWP holders of work permits will also be eligible to apply for permanent residence under the Canadian Experience

Class or other programs. The selection and processing involve the issuance of temporary resident visas and study permits to qualified applicants, as well as the refusal of unqualified applicants.

**Budgetary Financial Resources (dollars)** 

2014–2015	2015–2016	2016–2017
Planned Spending	Planned Spending	Planned Spending
11,430,323	11,984,008	12,550,871

**Human Resources (FTEs)** 

2014–2015	2015–2016	2016–2017
96	96	97

#### **Performance Measurement**

<b>Expected Result</b>	Performance Indicators	Targets	Date to be Achieved
The skills of selected international	Number of study permit	5,000-10,000	End of each
students are retained through transition	holders transitioning to	(Historical	Calendar Year
to permanent residence in support of	permanent residence under the	data)	
long-term economic goals of Canada	Economic Class programs		
International students have the	Number of work permits issued	TBD	End of each
opportunity to gain valuable Canadian	to international students		Calendar Year
work experience to complement their			
education			
Provinces and territories designate	Number of memorandums of	12	End of each Fiscal
educational institutions for the	understanding in place with		Year
purposes of admitting international	provinces and territories to		
students, based on agreed-upon	govern the quality of their		
principles	designation of educational		
	institutions for the purposes of		
	admitting international students		

#### **Planning Highlight**

 Advance Canada's position as a world-class destination for international students through implementation of new requirements on students and institutions in close consultation with provinces and territories.

#### **Sub-program 1.2.2: Temporary Foreign Workers**

The Temporary Foreign Workers (TFW) Program allows employers to hire foreign nationals on a temporary basis. The program contributes to the competitiveness and viability of Canadian businesses, since workers are recruited by employers or agencies to address labour or skill supply shortages. The federal government's role is to manage the entry of foreign nationals to work, scrutinizing the job offer to ensure it is both consistent with our goals for economic immigration and has a neutral or positive effect on the Canadian labour market. In fulfilling this role, in order to hire a temporary worker some employers may require an LMO from Employment and Social Development Canada, which considers whether a Canadian or permanent resident is available and the wage and working conditions being offered. Once in possession of the LMO (if required), the applicant may then apply for the work permit at a mission abroad, at the port of entry (if eligible) or inside Canada (if eligible). The foreign national must meet all admissibility and eligibility requirements. There are a number of different streams under the TFW Program. One of these is the LCP, which allows persons residing in Canada to employ qualified foreign nationals to live and work in their private residence to provide care for children, the elderly and the disabled. The Seasonal Agricultural Worker component enables the hiring of workers from countries with these agreements with Canada. If an LMO is not required, such as for reciprocal employment exchanges,

intra-company transfers, international agreements (including the *North American Free Trade Agreement*, bilateral youth exchange agreements and other exceptions), the foreign national applies directly to CIC for a work permit and visa, and CIC considers the genuineness of the job offer and ensures the foreign national meets all admissibility and eligibility requirements. The selection and processing involve the issuance of temporary resident visas and work permits to qualified applicants, as well as the refusal of unqualified applicants.

#### **Budgetary Financial Resources (dollars)**

2014–2015	2015–2016	2016–2017
Planned Spending	Planned Spending	Planned Spending
23,488,233	24,703,251	25,931,851

Planned spending increases over the planning period as resources from volume demands are shifted from other programs and as new funding is received to address projected growth under this program.

#### **Human Resources (FTEs)**

2014–2015	2015–2016	2016–2017
225	224	227

#### **Performance Measurement**

<b>Expected Result</b>	Performance Indicators	Targets	Date to be Achieved
The skills of selected	Number of work permit holders	15,000-30,000	End of each Calendar
TFWs are retained	transitioning to permanent residence	(Historical data)	Year
through transition to	under the Economic Class programs		
permanent residence in	Percentage adherence rate to 14 calendar	≥ 80%	End of each Fiscal
support of long-term	day service standard for responses to		Year
economic goals of Canada	employers on exemptions from labour		
	market opinions		

#### **Planning Highlights**

- Continue efforts, in collaboration with ESDC, so that the TFW Program better responds to employer needs for workers, while ensuring the program continues to serve Canada's interests.
- Examine the <u>International Experience Canada (IEC)</u> program in the context of the broader review of the TFW Program, and increase awareness of the IEC program among Canadian youth.

# Strategic Outcome 2: Family and humanitarian migration that reunites families and offers protection to the displaced and persecuted

CIC is committed to upholding Canada's humanitarian tradition of reuniting families, resettling refugees and providing protection to those in need.

The Family Class, as set forth in IRPA, allows permanent residents and Canadian citizens to sponsor their immediate family members (i.e., their spouse, common-law or conjugal partner, and dependent children), as well as parents and grandparents, for immigration to Canada. The permanent resident or Canadian citizen must undertake to provide for the basic needs of their sponsored relative for a set period of time, depending on the nature of the relationship. This program facilitates family reunification while ensuring that there is no undue cost to the general public.

As a signatory to the <u>1951 Convention Relating to the Status of Refugees</u>, <sup>33</sup> the <u>1967 Protocol</u>, <sup>34</sup> and the <u>Convention against Torture and Other Cruel, Inhuman or Degrading Treatment or Punishment</u>, <sup>35</sup> and further to provisions set forth in the <u>Canadian Charter of Rights and Freedoms</u>, <sup>36</sup> Canada has international and domestic legal obligations to provide safe haven to individuals in need of protection. Canada meets these obligations through the in-Canada refugee status determination system. In addition, Canada partners with other countries and with international and civil society organizations to come to the aid of individuals in need of protection through resettlement. Every year, Canada resettles 10,000 to 12,000—or one out of every 10—of the refugees resettled globally. CIC engages both domestic and international stakeholders to develop and implement timely, efficient and effective refugee protection policies and programs.

#### **Benefits for Canadians**

CIC plays a significant role in upholding Canada's international and domestic obligations and reputation with regard to refugees and in promoting the Canadian values of democracy, freedom, human rights and the rule of law. Through family sponsorship, CIC's efforts enable Canadian citizens and permanent residents to reunite with family members.

### **Program 2.1: Family and Discretionary Immigration**

CIC's family and discretionary programs support the Government of Canada's family reunification goals for immigration. The program objectives are to reunite family members and to allow for the processing of exceptional cases. Family Class provisions of IRPA enable Canadian citizens and permanent residents of Canada to apply to sponsor eligible members of the Family Class, including spouses and partners, dependent children, and parents and grandparents. Discretionary provisions in the legislation are used in cases where there are humanitarian and compassionate considerations or for public policy reasons. These discretionary provisions provide the flexibility to approve exceptional and deserving cases not anticipated in the legislation and to support the Government of Canada in its humanitarian response to world events and crises. The selection and processing involve the granting of permanent residence to qualified applicants, as well as the refusal of unqualified applicants.

**Budgetary Financial Resources (dollars)** 

2014–2015	2014–2015	2015–2016	2016–2017
Main Estimates	Planned Spending	Planned Spending	Planned Spending
46,863,229	46,863,229	45,783,649	45,124,845

#### **Human Resources (FTEs)**

2014–2015	2015–2016	2016–2017
424	409	401

#### **Performance Measurement**

Expected Result	Performance Indicators	Targets	Date to be Achieved
Canada reunites families and provides residence in Canada for deserving cases in exceptional circumstances*	Number of admissions for total Family Class, humanitarian and compassionate grounds, and public policy grounds	88,600– 97,700	End of each Calendar Year

<sup>\*</sup> Persons in Canada who would suffer excessive hardship by returning to their home country can apply for permanent residence in Canada. Specific factors established as determined by IRPA are considered, such as: the best interests of any children affected by their application; factors in their country of origin. The "hardship test," recognized in jurisprudence, helps to determine whether consideration is warranted. "Hardship" must be unusual and undeserved or disproportionate.

#### **Planning Highlights**

- Conduct, taking into consideration recommendations arising from the recent *Evaluation of the Family Reunification Program* (comprising 2.1.1, Spouses, Partners and Children Reunification, and 2.1.2, Parents and Grandparents Reunification), ongoing monitoring and assessment to ensure those programs continue to align with immigration objectives and goals.
- Amend the definition of a dependent child in the *Immigration and Refugee Protection*\*Regulations\* 7 in part by lowering the age limit from less than 22 years of age to less than 19 years of age.

#### **Sub-program 2.1.1: Spouses, Partners and Children Reunification**

The objective of this program is to grant permanent resident status to foreign nationals who are the sponsored spouses, partners and dependent children (including adopted children) of Canadian citizens and permanent residents. This supports the government's objective to reunite close family members while ensuring that there is no undue cost to the general public. The sponsor, who is a permanent resident or Canadian citizen, is responsible for providing the basic needs of his or her spouse or partner for three years, and for their dependent children for up to 10 years. Processing involves determining the sponsor's ability to meet the sponsorship obligations and verifying the bona fides of the relationships. Given the

close family relationships involved, these family members are the highest priority for processing. The selection and processing involve the granting of permanent residence to qualified applicants, as well as the refusal of unqualified applicants.

**Budgetary Financial Resources (dollars)** 

2014–2015	2015–2016	2016–2017
Planned Spending	Planned Spending	Planned Spending
27,472,071	26,839,202	26,452,999

**Human Resources (FTEs)** 

2014–2015	2015–2016	2016–2017
249	240	235

#### **Performance Measurement**

Expected Result	Performance Indicators	Targets	Date to be Achieved
Spouses, partners and children are	Number of admissions	45,000-	End of each
admitted to Canada and reunited		48,000	Calendar Year
with their sponsor			
Reunification applications are	Percentage adherence to the	TBD	End of each Fiscal
processed within published service	12-month service standard for cases		Year
standards	processed overseas		

#### **Planning Highlights**

• Work toward further strengthening the integrity of spousal sponsorship and protecting victims.

## **Sub-program 2.1.2: Parents and Grandparents Reunification**

The objective of this program is to grant permanent resident status to sponsored foreign nationals who are the parents and grandparents of Canadian citizens and permanent residents. This program makes it possible for Canadian citizens and permanent residents to be reunited with their extended family members, while ensuring that there is no undue cost to the general public. Sponsors must demonstrate that they can meet their sponsorship obligations, which include providing for the basic needs of their parents and grandparents for 10 years. Particular sponsorship requirements and a lower processing priority distinguish this category from the spouses, partners and dependent children category. The selection and processing involve the granting of permanent residence to qualified applicants, as well as the refusal of unqualified applicants.

**Budgetary Financial Resources (dollars)** 

=8			
2014–2015	2015–2016	2016–2017	
Planned Spending	Planned Spending	Planned Spending	
7,942,856	7,759,878	7,648,217	

**Human Resources (FTEs)** 

2014–2015	2015–2016	2016–2017	
72	69	68	

#### **Performance Measurement**

Expected Result	Performance Indicators	Targets	Date to be Achieved
Parents and grandparents are admitted to	Number of admissions	18,000-	End of each Calendar
Canada and reunited with their sponsor		20,000	Year



### **Planning Highlight**

• Manage the intake and processing of applications for sponsored parents and grandparents based on new program changes that took effect earlier in 2014.

## **Sub-program 2.1.3: Humanitarian and Compassionate and Public Policy Considerations**

The humanitarian and compassionate and public policy provisions of IRPA enable the Minister to address exceptional circumstances by granting an exception to certain criteria or obligations of the Act or by granting permanent residence. These discretionary provisions provide the flexibility to approve exceptional cases that were not envisioned in the legislation. An applicant's circumstances are assessed on a case-by-case basis. The public policy provision is a discretionary tool designed to grant permanent or temporary resident status to individuals in similar circumstances, all of whom must meet eligibility criteria defined in the public policy. The selection and processing involve the granting of permanent residence to qualified applicants, as well as the refusal of unqualified applicants.

**Budgetary Financial Resources (dollars)** 

2014–2015	2015–2016	2016–2017	
Planned Spending	Planned Spending	Planned Spending	
11,448,302	11,184,570	11,023,629	

**Human Resources (FTEs)** 

2014–2015 2015–2016		2016–2017	
104	100	98	

#### **Performance Measurement**

<b>Expected Result</b>	Performance Indicators	Targets	Date to be Achieved
On an exceptional basis, persons	Number of persons granted permanent	2,800-3,500	End of each
are admitted or are allowed to	resident status on humanitarian and		Calendar Year
remain in Canada and acquire	n in Canada and acquire compassionate or public policy grounds		
permanent resident status	due to their exceptional circumstances		

#### **Planning Highlight**

• Develop, when required, public policies to grant permanent or temporary resident status to individuals whose circumstances are not described by requirements of other programs.

#### **Program 2.2: Refugee Protection**

The Refugee Protection Program is in the first instance about saving lives and offering protection to the displaced and persecuted. One arm of the program starts overseas, where refugees and persons in refugee-like situations are selected by Canadian visa officers to be resettled as permanent residents to Canada. Flowing from Canada's international and domestic legal obligations, the in-Canada asylum system evaluates the claims of individuals seeking asylum in Canada and grants protected person status when a positive decision is rendered by the Immigration and Refugee Board of Canada (IRB).

**Budgetary Financial Resources (dollars)** 

2014-2015	2014–2015	2015–2016	2016–2017
Main Estimates	Planned Spending	Planned Spending	Planned Spending
35,205,049	35,205,049	34,394,036	33,899,124

2014–2015		2015–2016	2016–2017
	319	307	301

<b>Expected Result</b>	Performance Indicators	Targets	Date to be Achieved
Canada protects refugees	Percentage of resettled refugees in the world that	8-12%	End of each
in need of resettlement	Canada resettles (dependent on actions of other	(Historical	Calendar Year
	countries)	data)	

#### **Planning Highlight**

• Continue to strengthen the integrity of Canada's refugee protection system by collaborating with domestic and international partners to ensure that those who need protection can receive it in a timely fashion and to deter abuse.

## **Sub-program 2.2.1: Government-assisted Refugees**

Working closely with the <u>United Nations High Commissioner for Refugees (UNHCR)</u><sup>38</sup> or other referral agencies, Canadian visa officers within the Government-assisted Refugees (GAR) Program identify and select as permanent residents, members of the Convention Refugees Abroad and Humanitarian-Protected Persons Abroad classes for resettlement in Canada when there is no other durable solution available within a reasonable period of time. The primary objective of the program is to affirm Canada's humanitarian commitment to assist refugees in need of international protection through the provision of government assistance and to assist the countries hosting them through responsibility sharing.

**Budgetary Financial Resources (dollars)** 

2014–2015	2015–2016	2016–2017	
Planned Spending	Planned Spending	Planned Spending	
2,711,326	2,648,866	2,610,750	

**Human Resources (FTEs)** 

2014–2015	2015–2016	2016–2017
25	24	23

#### **Performance Measurement**

Expected Result	Performance Indicators	Targets	Date to be Achieved
GARs are granted protection through	Number of admissions	6,900–7,200	End of each Calendar
resettlement in Canada			Year

#### **Planning Highlight**

• Oversee the implementation of Canada's multilateral and multiyear commitments for the resettlement of GARs.

#### **Sub-program 2.2.2: Privately Sponsored Refugees**

The primary objective of the Privately Sponsored Refugees Program is to affirm Canada's commitment to providing durable solutions to more refugees than would otherwise be admitted under the GAR Program. Canadian visa officers select as permanent residents members of the Convention Refugees Abroad and Humanitarian-Protected Persons Abroad classes for resettlement in Canada who are referred by private sponsors. These private sponsors then provide the social, financial and emotional support to the refugees upon their arrival in Canada. The program is unique as it ensures an additional number of refugees are offered protection over and above those sponsored by the government.

**Budgetary Financial Resources (dollars)** 

2014–2015	2015–2016	2016–2017
Planned Spending	Planned Spending	Planned Spending
3,793,017	3,705,638	3,652,316

#### **Human Resources (FTEs)**

2014–2015	2015–2016	2016–2017
34	33	32

#### **Performance Measurement**

<b>Expected Result</b>	Performance Indicators	Targets	Date to be Achieved
Privately sponsored refugees (PSRs) are granted	Number of admissions	4,500–6,500	End of each Calendar Year
protection through resettlement in Canada	Number of private sponsors that have submitted an application within the past year	TBD 2014	End of each Calendar Year

## **Planning Highlight**

• Continue to work with sponsors to manage the inventory of the privately sponsored refugees to enhance responsiveness to protection needs.

## Sub-program 2.2.3: Visa Office Referred Refugees

Working closely with the UNHCR or other referral agencies, Canadian visa officers identify and select as permanent residents, members of the Convention Refugees Abroad and Humanitarian-Protected Persons Abroad classes for resettlement in Canada when there is no other durable solution available within a reasonable period of time. Refugees referred by the visa office are matched with a private sponsor and, upon arrival in Canada, receive six months of income support from the Government of Canada via the Resettlement Assistance Program and six months of income support from their sponsor. Private sponsors also provide arrival and orientation services, temporary accommodation, and ongoing emotional and social support. The program is a unique public-private partnership that encourages faith-based, ethnocultural and other community organizations in Canada to play a larger role in offering durable solutions to refugees found to be in need of resettlement by the UNHCR or other referral agencies, supporting the objectives of both the GAR and Private Sponsorship of Refugees programs.

**Budgetary Financial Resources (dollars)** 

2014–2015	2015–2016	2016–2017
Planned Spending	Planned Spending	Planned Spending
201,868	197,218	194,380

**Human Resources (FTEs)** 

Truman resources (F TES)		
2014–2015	2015–2016	2016–2017
2	2	2

#### Performance Measurement

<b>Expected Result</b>	Performance Indicators	Targets	Date to be Achieved
Visa office-referred refugees are granted	Number of admissions	400–500	End of each Calendar Year
protection through resettlement in Canada	Number of private sponsors that have submitted an application within the past year	TBD 2014 as per baseline	End of each Calendar Year

### **Planning Highlight**

• Provide information to potential private sponsors on the <u>Blended Visa Office-Referred Program</u><sup>39</sup> and processes to encourage engagement.

## Sub-program 2.2.4: In-Canada Asylum

Flowing from Canada's international and domestic legal obligations, Canada's asylum system provides protection to persons fleeing persecution and risk of torture, risk to life, or risk of cruel treatment or punishment, by way of legislative and regulatory measures that enable Canada to meet those obligations. The program establishes fair and efficient procedures that uphold Canada's respect for the human rights and fundamental freedoms of all human beings, while maintaining the overall integrity of the Canadian refugee protection system. Canada's asylum system includes the determination of eligibility for referral to the IRB and the granting of protected person status to those determined by the Board to be Convention refugees or persons in need of protection. When appropriate, the system also provides for a pre-removal risk assessment (PRRA) to failed refugee claimants and others facing removal from Canada.

**Budgetary Financial Resources (dollars)** 

2014 2015		2046 2045
2014–2015	2015–2016	2016–2017
Planned Spending	Planned Spending	Planned Spending
20,547,835	20,074,479	19,785,617

**Human Resources (FTEs)** 

2014–2015	2015–2016	2016–2017
186	179	176

#### **Performance Measurement**

Expected Result	Performance Indicators	Targets	Date to be Achieved
Decisions made on eligibility of	Percentage of decisions made on	≥ 97%	End of each Fiscal
in-Canada refugee claims are	eligibility of refugee claims		Year
rendered within three working days	rendered within three working days		
Protected persons in-Canada and	Number of admissions	11,000-	End of each Calendar
their dependants abroad are admitted		12,000	Year
as permanent residents			

#### **Planning Highlights**

- Continue to monitor and assess the effectiveness of the new refugee status determination system that was implemented throughout 2012–2013.
- Continue to coordinate across all partner departments the implementation of reforms brought about by the <u>Protecting Canada's Immigration System Act</u> to ensure that the domestic asylum system meets its strategic objectives.

#### Sub-program 2.2.5: Pre-removal Risk Assessment

In accordance with its commitment to the principle of non-refoulement, CIC offers a risk assessment before removing a person from Canada. Under IRPA, people who have been issued a removal order must formally apply to CIC for a PRRA. When a person has already had a refugee protection claim assessed by the IRB, only new evidence, such as evidence that demonstrates a sudden change in country conditions, is considered. While some persons whose applications are approved may benefit from a stay of removal, others whose applications are approved may become "protected persons" and may apply and be granted permanent resident status.

**Budgetary Financial Resources (dollars)** 

2014–2015	2015–2016	2016–2017
Planned Spending	Planned Spending	Planned Spending
7,951,002	7,767,836	7,656,061

## **Human Resources (FTEs)**

2014–2015	2015–2016	2016–2017	
72	69	68	

## **Performance Measurement**

Expected Result	Performance Indicators	Targets	Date to be Achieved
PRRA decisions are made in	Percentage of PRRA decisions returned to	< 1%	End of each Fiscal
compliance with IRPA	CIC by the Federal Court for		Year
	redetermination		
PRAA backlog is reduced	Percentage of PRRA backlog eliminated	90%	End of each
	prior to transfer of the program to the IRB		Calendar Year

## **Planning Highlight**

• Complete regulatory amendments for the transfer of the PRRA function from CIC to the IRB.

# Strategic Outcome 3: Newcomers and citizens participate in fostering an integrated society

Through the <u>Canadian Multiculturalism Act</u>, IRPA and the <u>Citizenship Act</u>, as well as a broader constitutional and legislative suite that includes the <u>Canadian Charter of Rights and Freedoms</u>, the <u>Canadian Human Rights Act</u>, the <u>Official Languages Act</u> and the <u>Employment Equity Act</u> among others, the Government of Canada is committed to facilitating the participation of all Canadians in the social, cultural, economic and civic spheres of Canadian society. Accordingly, the focus of this strategic outcome is on a "two-way street" approach that works with communities and Canadian institutions to assist individuals to become active, connected and productive citizens.

Working with a wide range of social supports, including other levels of government, voluntary sector and community partners, employers, school boards and others, CIC seeks to strengthen social integration by providing newcomers with tools to fully participate in the labour market; promoting social and cultural connections; encouraging active civic participation; and fostering a sense of the rights and responsibilities of Canadian citizenship.

#### **Benefits for Canadians**

Canadians enjoy a higher quality of life when citizens and newcomers actively participate in all aspects of society; contribute to a prosperous economy; and have a strong sense of civic pride and attachment.

## **Program 3.1: Newcomer Settlement and Integration**

In accordance with the <u>Canadian Multiculturalism Act</u>, the <u>Employment Equity Act</u> and IRPA, programming is developed based on policies that support the settlement, resettlement, adaptation and integration of newcomers into Canadian society. All permanent residents are eligible for settlement and integration programs. Programming is delivered by third parties (including provincial and municipal governments, school boards and post-secondary institutions, settlement service organizations and other non-governmental actors, and the private sector) across the country.

**Budgetary Financial Resources (dollars)** 

2014-2015	2014–2015	2015–2016	2016–2017
Main Estimates	Planned Spending	Planned Spending	Planned Spending
1,002,954,353	1,002,954,353	1,002,435,931	1,001,875,472

**Human Resources (FTEs)** 

2014–2015	2015–2016	2016–2017	
361	348	341	

#### **Performance Measurement**

<b>Expected Result</b>	Performance Indicators	Targets	Date to be Achieved
Newcomers* contribute to Canada's economic, social and cultural development	Percentage difference of labour market participation of immigrants residing in Canada less than five years in comparison with the Canadian-born	> -3%	End of each Fiscal Year
	Percentage difference of newcomers who performed unpaid volunteer work in comparison with the Canadian-born	-10%	Every five years
	Percentage difference of internationally trained immigrants working at occupational skill levels that match their education levels within the first five years of arrival in Canada in comparison with the Canadian-born educated in Canada	24.5%	Every five years

<sup>\*</sup> Newcomers are defined as immigrants in Canada for a maximum of 10 years.

#### **Planning Highlights**

- Strengthen partnerships to facilitate the integration of newcomers, including foreign credential recognition.
- Further pursue educational credential assessment designations of professional bodies.

## **Sub-program 3.1.1: Settlement**

Settlement refers to a short period (three to five years) of adaptation by newcomers during which the government provides support and services. Ultimately, the goal of integration is to encourage newcomers to be fully engaged in the economic, social, political and cultural life of Canada. CIC's Settlement Program assists immigrants and refugees to overcome barriers specific to the newcomer experience, such as a lack of official language skills, limited knowledge of Canada and the recognition of foreign credentials. The program provides language learning services for newcomers, community and employment bridging services, settlement information, and support services that facilitate access to settlement programming. Also, through the Foreign Credentials Referral Office, the program provides information, path-finding and referral services to internationally trained individuals to have their credentials assessed quickly so they can find work in the fields in which they have been trained. Most



services are designed and delivered by service provider organizations; however, certain services (such as information provision) are delivered directly by CIC in Canada and overseas.

**Budgetary Financial Resources (dollars)** 

2014–2015	2015–2016	2016–2017
Planned Spending	Planned Spending	Planned Spending
621,572,779	621,203,907	620,734,710

#### **Human Resources (FTEs)**

2014–2015	2015–2016	2016–2017
302	291	285

#### **Performance Measurement**

Expected Result	Performance Indicators	Targets	Date to be Achieved
Clients make informed decisions about life in Canada*	Percentage of clients who are able to make informed decisions about life in Canada	TBD	Fiscal Year 2016–2017
Clients use official languages to function and participate in Canadian society	Percentage of clients who use official languages to function and participate in Canadian society	TBD	Fiscal Year 2016–2017
Clients participate in society	Percentage of clients who participate in society	TBD	Fiscal Year 2016–2017

<sup>\*</sup> Making informed decisions about life in Canada includes also enjoying rights and acting on their responsibilities in Canadian society.

## **Planning Highlights**

- Strengthen partnerships with provincial and territorial governments, municipalities, and other federal departments to enhance the coordination of settlement service delivery and services that support immigrant integration.
- Contribute to the implementation of the <u>Pan-Canadian Framework for the Assessment and Recognition of Foreign Qualifications</u> for the next set of target occupations.
- Continue to improve labour market information and linkages to employers for internationally trained individuals, prior to arrival.
- Continue to explore and support innovative practices to facilitate the successful integration of newcomers into Canada's economy and in communities from coast to coast to coast.
- Advance work with partners on policies and programs consistent with the <u>Roadmap for Canada's</u> <u>Official Languages 2013–2018.</u><sup>40</sup>

## Sub-program 3.1.2: Grant to Quebec

Under the <u>Canada-Quebec Accord</u>, signed in 1991, Canada has devolved settlement and resettlement responsibility to Quebec, with a grant that includes reasonable compensation for costs. The compensation to Quebec covers services for reception services and linguistic, cultural and economic integration services, provided that they are equivalent to similar federal services in other parts of the country. An objective of the *Accord* is, among other things, the preservation of Quebec's demographic importance within Canada and the integration of immigrants into that province in a manner that respects the distinct identity of Quebec. The *Accord* provides Quebec with exclusive responsibility for the selection of immigrants destined to the province (except for family reunification and asylum seekers in Canada) as well as the reception and linguistic and cultural integration of these immigrants (including resettlement of refugees). Under the *Accord*, Canada is responsible for defining overall immigration objectives, national

levels, admissibility, selecting family category and asylum seekers in Canada, and citizenship. This program uses transfer payment funding from the grant for the *Canada-Quebec Accord on Immigration*.

**Budgetary Financial Resources (dollars)** 

2014–2015	2015–2016	2016–2017
Planned Spending	Planned Spending	Planned Spending
320,457,088	320,445,798	320,438,908

**Human Resources (FTEs)** 

2014–2015	2015–2016	2016–2017
4	4	4

#### **Performance Measurement**

<b>Expected Result</b>	Performance Indicator	Target	Date to be Achieved
Quebec provides	Frequency of Comité Mixte* meetings	1	End of each Calendar
settlement and integration	4		Year
services to newcomers in			
the province that are			
comparable to services			
provided across Canada			

<sup>\*</sup> The Comité Mixte is mandated to: monitor the speed of processing immigrants destined to Quebec, provide an opinion on any changes Canada might wish to make to the definition of classes of immigrants and the inadmissibility criteria, and study annually the reception and integration services offered by both Canada and Quebec. It is required to meet at least once a year and, among other things, approves joint directives, ensures the exchange of information and promotion of joint research projects relating to immigration flow, and discusses Quebec's sponsorship criteria.

## **Planning Highlight**

• Continue working with Quebec officials to do a comparative study as per the terms of the *Canada-Ouebec Accord*.

## **Sub-program 3.1.3: Immigration Loan**

The Immigration Loan Program is a statutory program under IRPA. It ensures that some persons, otherwise unable to pay for the costs of transportation to Canada and medical admissibility exams, have access to a funding source. Assistance loans may also be approved for newcomers in need to cover initial settlement expenses such as rental and utilities deposits. The main target groups for the program are GARs and privately sponsored refugees. These individuals have undergone extreme hardship and most often have few personal resources and are therefore unable to access traditional lending institutions. Canadian visa officers authorize the transportation and admissibility loans and the International Organization for Migration are repayable in full and medical exams for refugees and pays these costs. CIC reimburses them and the refugee reimburses CIC. Assistance loans are authorized by in-Canada officers. The interest-bearing loans are repayable in full and payment plans vary by the value of the loan and the recipients' ability to repay while integrating.

**Budgetary Financial Resources (dollars)** 

	2014–2015	2015–2016	2016–2017	
Planned Spending		Planned Spending	Planned Spending	
	1,450,623	1,417,205	1,396,812	

Truman Resources (FTEs)					
2014–2015	2015–2016	2016–2017			
13	13	12			



<b>Expected Result</b>	Performance Indicator	Target	Date to be Achieved
Individuals in need receive and repay	Proportion of resettled refugee principal applicants (landed) that receive immigration loans	100%	End of each Calendar Year
immigration loans	Percentage of loan recipients who repay their immigration loans within the original prescribed loan period	≥ (TBD 2014 as per baseline)	End of each Calendar Year

## **Planning Highlight**

• Continue to manage the Immigration Loan Program and provide access to financial support for immigrants who are in dire need.

#### **Sub-program 3.1.4: Resettlement Assistance Program**

The Resettlement Assistance Program (RAP) provides direct financial support and immediate and essential services to RAP clients, including GARs, PSRs in blended initiatives under the Visa Office Referred Refugees Program, and persons in refugee-like situations admitted to Canada under a public policy consideration, to meet their resettlement needs. In most cases RAP clients have undergone extreme hardship and may lack the social networks and the financial resources to assist in addressing the needs associated with becoming established in a new country. Income support is administered directly by CIC to RAP clients for up to 12 months if the RAP client's income is insufficient to meet his or her own needs and the needs of any accompanying dependents. In some cases, RAP clients also receive start-up allowances for expenses related to furniture and other household supplies. Immediate and essential services are supported through contributions to SPOs in all provinces in Canada except Quebec, which delivers similar settlement services through the *Canada-Quebec Accord*. RAP services include, but are not limited to, port of entry services, assistance with temporary accommodations, assistance opening a bank account, life skills training, orientation sessions, and links to settlement programming and mandatory federal and provincial programs. This program uses transfer payment funding from RAP.

**Budgetary Financial Resources (dollars)** 

2014–2015	2015–2016	2016–2017
Planned Spending	Planned Spending	Planned Spending
59,473,863	59,369,020	59,305,041

2014–2015	2015–2016	2016–2017
41	40	39

Expected Result	Performance Indicator	Target	Date to be Achieved
GARs have access to CIC	Percentage of GARs outside Quebec who access	≥ 85%	End of each Fiscal
settlement services	settlement services within six months after arrival,		Year
	where CIC manages the delivery of settlement		
	services		
GARs have their	Percentage of GARs, outside Quebec, who report	80%	End of each Fiscal
immediate and essential	that their immediate and essential resettlement		Year
needs met	needs were met by the RAP services		

#### **Planning Highlight**

• Harmonize the program's policies and performance measurement tools with those of the Settlement Program.

## **Program 3.2: Citizenship for Newcomers and All Canadians**

The purpose of the Citizenship Program is to administer citizenship legislation and promote the rights and responsibilities of Canadian citizenship. CIC administers the acquisition of Canadian citizenship by developing, implementing and applying legislation, regulations and policies that protect the integrity of Canadian citizenship and allow eligible applicants to be granted citizenship or be provided with a proof of citizenship. In addition, the program promotes citizenship, to both newcomers and the Canadian-born, through various events, materials and projects. Promotional activities focus on enhancing knowledge of Canada's history, institutions and values, as well as fostering an understanding of the rights and responsibilities of Canadian citizenship.

**Budgetary Financial Resources (dollars)** 

2014–2015	2014–2015	2015–2016	2016–2017
Main Estimates	Planned Spending	Planned Spending	Planned Spending
109,789,678	109,789,678	96,780,242	

Planned spending decreases over the planning period as resources for volume demands are shifted to other programs.

**Human Resources (FTEs)** 

2014–2015	2015–2016	2016–2017
999	862	821

#### **Performance Measurement**

<b>Expected Result</b>	Performance Indicator	Target	Date to be Achieved
Canadian citizenship	Take-up rates of citizenship among eligible	≥ 75%	Calendar Year 2016
is a valued status	newcomers		
	Percentage of applicants referred to a citizenship	5-10%	End of each Fiscal
	hearing to protect the integrity of citizenship	(Historical	Year
		data)	

## **Planning Highlight**

• Support passage of legislation to reform the <u>Citizenship Act</u>; continue to review regulations and begin regulatory process to amend regulations; and advance implementation work.



## **Sub-program 3.2.1: Citizenship Awareness**

The Citizenship Awareness Program aims to enhance the meaning of Canadian citizenship for both newcomers and the Canadian-born and to increase a sense of belonging to Canada. Through knowledge of Canada's history, institutions and values, as well as the rights and responsibilities associated with citizenship, newcomers and the Canadian-born are better equipped for active citizenship and can contribute to the development of an integrated society. The program undertakes various knowledge-building and promotional activities such as: citizenship ceremonies; citizenship reaffirmation ceremonies; Citizenship Week; Citation for Citizenship award; and the distribution of citizenship educational publications (e.g., *Discover Canada*<sup>42</sup> citizenship study guide, the *Welcome to Canada* guide). This program uses transfer payment funding from the grant for the Institute for Canadian Citizenship.

**Budgetary Financial Resources (dollars)** 

2014–2015	2015–2016	2016–2017
Planned Spending	Planned Spending	Planned Spending
6,083,159	5,947,054	5,863,997

**Human Resources (FTEs)** 

114111411 11450411445 (1 1 1 2 5)			
2014–2015	2015–2016	2016–2017	
53	52	51	

## **Performance Measurement**

<b>Expected Result</b>	Performance Indicator	Target	Date to be Achieved
Citizenship responsibilities	Percentage of enhanced* citizenship	≥ 15%	End of each Fiscal
and privileges are promoted	ceremonies held in partnership with		Year
to newcomers and established	community or external organizations		
Canadians	Percentage of applicants who write and pass	80–85%	End of each Fiscal
	the written citizenship knowledge test	(Historical	Year
		data)	
	Number of printed <u>Discover Canada</u> guides	$\geq$ 250,000	End of each Fiscal
	distributed		Year

<sup>\*</sup> A ceremony is considered enhanced when it features at least one of the following: one or more external partner organizations (e.g., Institute of Canadian Citizenship, schools, Parks Canada, etc.); a special guest (e.g., president of host organization, school principal, lieutenant governor); a platform party; a designated speaker (excluding members of Parliament, a veteran, the RCMP or the Canadian Forces); a reception.

#### **Planning Highlight**

• Develop a strategic approach for citizenship awareness activities focusing on ensuring effectiveness and accessibility of promotional activities and material (such as citizenship ceremonies and the citizenship study guide) for newcomers and citizens.

#### Sub-program 3.2.2: Citizenship Acquisition, Confirmation and Revocation

Citizenship processing activities include interpreting and administering the *Citizenship Act* and Regulations, managing the naturalization process (whereby non-citizens become citizens), issuing proof of citizenship to those who are citizens by birth or by naturalization, and maintaining these records. The processing of Canadian citizenship helps newcomers fully participate in Canadian life and contributes to their successful integration into Canadian society. A person's citizenship is revoked if it is found that they have obtained their citizenship fraudulently, by misrepresentation or by knowingly concealing information during the course of their immigration or citizenship application process. CIC reviews files where there are allegations of fraud, and collects and analyses information to determine if a recommendation to initiate revocation proceedings should be made to the Minister.

**Budgetary Financial Resources (dollars)** 

2014–2015	2015–2016	2016–2017
Planned Spending	Planned Spending	Planned Spending
103,706,519	90,833,189	87,249,172

Planned spending decreases over the planning period as resources for volume demands are shifted to other programs.

**Human Resources (FTEs)** 

2014–2015	2015–2016	2016–2017	
946	810	770	

#### **Performance Measurement**

<b>Expected Result</b>	Performance Indicator	Target	Date to be Achieved
Applications for proofs and	Total number of decisions for	144,747–160,531	End of each Fiscal
grants are processed	grants	(Anticipated processing volume)	Year
	Total number of decisions for proofs	≥ 38,000	End of each Fiscal Year

#### **Planning Highlight**

 Continue to modernize the Citizenship Program and align it with the departmental client service vision, to ensure more efficient and effective application processing and stronger program integrity.

## Program 3.3: Multiculturalism for Newcomers and All Canadians

The Multiculturalism Program is the principal means of carrying out the Minister's responsibilities under the Canadian Multiculturalism Act for promoting the full and equitable participation of individuals and communities across Canada. Grants and contributions to not-for-profit organizations, the private sector, provincial and municipal governments, non-federal public institutions, and individuals seek to advance overarching program objectives. These objectives are to: build an integrated, socially cohesive society (through increasing intercultural and interfaith understanding, civic memory and pride, respect for core democratic values, and equality of opportunity to full participation in society and the economy); improve the responsiveness of institutions to the needs of a diverse population; and actively engage in discussions on multiculturalism, integration and diversity at the international level. Direct public outreach and promotional activities by the program primarily target young people. Further, the program assists federal partners to meet their obligations under the Act through its annual report to Parliament on its operation and the federal Multiculturalism Champions Network. It also engages with non-federal public institutions seeking to respond to diversity through the Federal-Provincial-Territorial Officials Responsible for Multiculturalism Issues. The program is the locus for Canada's participation in international agreements and institutions with respect to anti-Semitism and Holocaust remembrance (through the International Holocaust Remembrance Alliance).43

**Budgetary Financial Resources (dollars)** 

2014-2015	2014–2015	2015–2016	2016–2017
Main Estimates	Planned Spending	Planned Spending	Planned Spending
13,208,032	13,208,032	13,100,065	13,034,179

2014–2015	2015–2016	2016–2017
42	41	40

Expected Result	Performance Indicator	Target	Date to be Achieved
Program participants are given	Annual percentage of program respondents	≥ 70%	End of each Fiscal
information or tools to support	who report that they are more enabled to		Year
an integrated society	support an integrated society		

## **Planning Highlight**

• Support the <u>International Holocaust Remembrance Alliance</u> by representing the Government of Canada and leading the non-governmental expert delegation.

## Sub-program 3.3.1: Multiculturalism Awareness

Multiculturalism awareness comprises a suite of policy, operational, public engagement and promotional activities. In addition to developing policies that shape Canada's stance on diversity issues, project funding (grants and contributions) is disbursed to recipients (e.g., not-for-profit organizations, the private sector and individuals) seeking to address the program's overarching objective of building an integrated, socially cohesive society through promotion of intercultural/interfaith understanding, civic memory and pride, respect for core democratic values, and equal opportunity to full participation in society and the economy. Multiculturalism awareness also directs public outreach and promotional activities, primarily targeting young people, designed to engage newcomers and Canadians on multiculturalism, racism and discrimination issues. This program uses transfer payment funding from the grant in support of the Multiculturalism Program and contribution in support of the Multiculturalism Program.

**Budgetary Financial Resources (dollars)** 

2014–2015	2015–2016	2016–2017	
Planned Spending	Planned Spending	Planned Spending	
12,705,957	12,609,559	12,550,731	

**Human Resources (FTEs)** 

Tuman resources (1 12s)			
2014–2015	2015–2016	2016–2017	
38	37	36	

#### **Performance Measurement**

Expected Result	Performance Indicator	Target	Date to be Achieved
Program participants report an increased respect for Canada's core democratic system and values	Annual percentage of program participants reporting increased respect for core democratic values	≥ 70%	End of each Fiscal Year
Program participants report a better understanding of a religious, ethnic, or cultural group that is different from their own	Annual percentage of program participants reporting increased intercultural/interfaith understanding	≥ 70%	End of each Fiscal Year

#### **Planning Highlight**

• Continue to support the Minister's oversight role for the Government of Canada's funding agreements with the <u>Canadian Race Relations Foundation</u> (Canada's leading agency dedicated to the elimination of racism in the country) and the <u>Global Centre for Pluralism</u>. 44

## Sub-program 3.3.2: Federal and Public Institutional Multiculturalism Support

Federal and public institutional multiculturalism support efforts are directed toward improving the responsiveness of institutions to the needs of a diverse population. To assist federal institutions in meeting their obligations under the *Canadian Multiculturalism Act*, the program leads a Multiculturalism

Champions Network that serves as a forum for discussing shared challenges, best practices, lessons learned and increasing awareness of tools available to institutions to help implement the Act. CIC develops the annual report on the operation of the *Canadian Multiculturalism Act* for tabling in Parliament, which fulfils the Minister's obligations under the Act, and serves as an informative tool for institutions seeking best practices toward the implementation of the Act. Dialogue with provinces and related non-financial support is also provided through the Secretariat of the Network of Federal-Provincial-Territorial Network of Officials Responsible for Multiculturalism Issues. In addition, through Inter-Action, the program manages and disburses project funding (grants and contributions) to regional and municipal governments and non-federal public institutions. Lastly, the program fosters policy relationships and portfolio management of the Canadian Race Relations Foundation and the Global Centre for Pluralism. This program uses transfer payment funding from the grant in support of the Multiculturalism Program.

**Budgetary Financial Resources (dollars)** 

2014–2015	2015–2016	2016–2017 Planned Spending	
Planned Spending	Planned Spending		
502,075	490,506	483,448	

**Human Resources (FTEs)** 

2014–2015	2015–2016	2016–2017	
4	4	4	

#### **Performance Measurement**

Expected Result	Performance Indicator	Target	Date to be Achieved
Federal institutions report on	Percentage of respondents (federal	≥ 75%	End of each Fiscal
their responsiveness to a diverse	institutions) who report on the operation of		Year
society	the <u>Canadian Multiculturalism Act</u>		
Targeted institutions are supported	Participation rate of targeted institutions	≥ 85%	End of each Fiscal Year
	Number of support or outreach activities provided to targeted institutions	≥ 5	End of each Fiscal Year

#### **Planning Highlight**

• Continue to lead the Multiculturalism Champions Network (created in 2005), which serves as a forum for discussing shared challenges, best practices, lessons learned, and increasing awareness of tools to help federal institutions in meeting their obligations under the <u>Canadian</u> <u>Multiculturalism Act</u>.

## Strategic Outcome 4: Managed migration that promotes Canadian interests and protects the health, safety and security of Canadians

Canada welcomes thousands of permanent residents, temporary foreign workers, international students and visitors each year. CIC manages the movement of people within the context of a more responsive immigration system that benefits Canada's economic, social and cultural development while at the same time protecting the health, safety and security of all Canadians. To manage health issues related to immigration, CIC develops and implements risk mitigation strategies in cooperation with the <a href="Public Health Agency of Canada">Public Health Agency of Canada</a>, <sup>46</sup> provinces and territories, and partner countries. Any residual public health risks regarding the transmission of infectious diseases are mitigated through medical surveillance of newly arrived permanent and temporary residents as required. To protect Canadians—and to ensure that the benefits of a more responsive immigration system are not undermined—CIC works with the <a href="Canada Border Services Agency">Canada Border Services Agency</a>, the <a href="Royal Canadian Mounted Police">Royal Canadian Security Intelligence Service</a> 48 to conduct appropriate background screening of both immigrants and temporary residents and to identify applicants who could pose a security risk to the country. CIC shares information with these organizations, fostering timely and effective delivery of its program.

Internationally, migration and humanitarian issues continue to gain the attention of governments, bilateral and multilateral forums, non-governmental organizations, and academic and other research institutes. CIC plays an important role in framing and advancing international dialogues on migration and integration policy, refugee protection and governance. These dialogues explore the links between migration policy and development assistance, health, the environment, trade, and the movement of human capital. CIC works to develop and implement a strategic agenda on global migration and refugee protection, and to advance Canada's policy and program priorities.

#### **Benefits for Canadians**

Growing international migration has increased the possibility of Canadians being exposed to disease outbreaks and infectious diseases. CIC and its partners in health management work to reduce the impact of identified risks on the Canadian population.

Policies and programs that affect the international movement of people—across Canada's borders and outside them—have a direct bearing on the safety and security of Canada and Canadians at large, whether they are at home or travelling and conducting trade abroad. Strengthening Canada's refugee programs and demonstrating continued leadership in refugee protection, human rights and the promotion of cultural diversity through active participation in various international and regional forums and partnerships support Canada's broader contribution to a safe and secure world. Finally, coordinated and responsible sharing of information supports a fast response to threats to the safety and security of Canadians.

## **Program 4.1: Health Protection**

This program aims to provide effective immigration health services to manage the health aspect of migrant access and settlement to Canada, and facilitate the arrival of resettled refugees to Canada and their integration while contributing to the protection of the health and safety of all Canadians and contributing to the maintenance of sustainable Canadian health and social services. The program aims to evaluate health risks related to immigration and coordinate with international and Canadian health partners to develop risk management strategies and processes to assess the health of applicants wishing to immigrate to Canada. The strategies, processes and interventions are intended to reduce the impact of the risks identified on the health of Canadians and on Canada's health and social services.

**Budgetary Financial Resources (dollars)** 

2014–2015	2014–2015	2015–2016	2016–2017
Main Estimates	Planned Spending	Planned Spending	Planned Spending
58,356,894	58,356,894	58,325,951	

**Human Resources (FTEs)** 

2014–2015	2015–2016	2016–2017
69	66	65

#### Performance Measurement

Expected Result	Performance Indicator	Target	Date to be Achieved
Applicants for permanent or	Percentage of applications refused for	100%	End of each
temporary residence who pose a risk	health reasons (public health, public		Calendar Year
to public health and/or public safety	safety or excessive demand) by visa		
and/or may be reasonably expected to	officers over the number of medically		
cause excessive demand on the	inadmissible cases identified in the		
Canadian social and/or health-care	immigration medical assessment		
systems are identified	(IMA)* process		
Eligible clients receive coverage for	Percentage of eligible clients who	100%	End of each
health services under the Interim	receive health coverage under the		Calendar Year
Federal Health Program	Interim Federal Health Program		

<sup>\*</sup> An IMA is an assessment of immigration medical examination (IME) conducted by CIC health adjudicators or medical officers.

#### **Planning Highlight**

• Implement a new health admissibility policy to strengthen the health screening process and respond to changing migration patterns and their impacts on public health.

## **Sub-program 4.1.1: Health Screening**

This program aims to manage the health risks related to permanent and temporary residence according to the three grounds for inadmissibility under IRPA, which are (1) danger to public health, (2) danger to public safety, and (3) excessive demand on health or social services. The immigration medical examination (IME)<sup>iii</sup> is a tool used to screen for infectious diseases of public health significance all applicants for permanent and temporary residence. The IME includes x-rays and lab tests that identify applicants who could pose health threats to Canadians or to the Canadian health and social systems. Those who are in good health are cleared for entry into Canada; those who are found with infectious

51

iii An IME is the immigration medical examination to which migrants are subject and that are performed by designated panel physicians worldwide.

disease are referred for treatment, where relevant, before admittance to Canada; those who are a danger to public health or public safety or are deemed to cause excessive demand on Canada's health and social system are deemed inadmissible.

**Budgetary Financial Resources (dollars)** 

2014–2015	2015–2016	2016–2017	
Planned Spending	Planned Spending	Planned Spending	
4,281,252	4,182,625	4,122,439	

#### **Human Resources (FTEs)**

2014–2015	2015–2016	2016–2017
39	37	36

#### **Performance Measurement**

<b>Expected Result</b>	Performance Indicator	Target	Date to be Achieved
Applicants for permanent	Percentage of applicants identified as	0.1%-0.2%	End of each
and temporary residence who pose public health	medically inadmissible based on health grounds (public health, public safety, or		Calendar Year
risks or public safety risks	excessive demand)		
or are likely to create	Percentage of new cases of active tuberculosis	< 0.08%	End of each
excessive demand on the	(TB) found during an IMA over total number		Calendar Year
Canadian health-care or	of IMAs		
social services systems are	Percentage of new cases of inactive TB found	1.88%	End of each
deemed inadmissible	during an IMA over total number of IMAs	(Historical	Calendar Year
		data)	

## **Planning Highlight**

• Continue to screen applicants for medical conditions that are likely to endanger public health and safety or to cause excessive demand on health and social services.

#### **Sub-program 4.1.2: Medical Surveillance Notification**

Section 38(1) of IRPA sets danger to public health as one key condition of inadmissibility to Canada. Applicants for temporary or permanent residence in Canada whose IMAs demonstrate that they may pose risks to public health require further health assessment and monitoring following their landing in Canada in order to ensure that they do not represent a danger to public health. The Medical Surveillance Notification Program informs provincial and territorial public health authorities of applicants who require medical surveillance in order to ensure that the terms and conditions of landing are met.

**Budgetary Financial Resources (dollars)** 

2014–2015	2015–2016	2016–2017	
Planned Spending	Planned Spending	Planned Spending	
816,376	797,569	786,093	

	Tuman resources (1 125)			
2014–2015		2015–2016	2016–2017	
	7	7	7	

<b>Expected Result</b>	Performance Indicator	Target	Date to be Achieved
Provincial and	Percentage of migrants identified as having inactive	100%	End of each
territorial public health	TB and/or adequately treated syphilis who landed in		Calendar Year
authorities are notified,	Canada and were reported to provincial or territorial		
for the purposes of	health authorities		
medical surveillance,	Percentage of identified cases of human	100%	End of each
of migrants who pose	immunodeficiency virus who landed in Canada and		Calendar Year
public health risks	were reported to provincial or territorial health		
	authorities (except for Nova Scotia and Nunavut—		
	which elected to not receive the information)		
	Percentage of clients who comply with the condition	100%	End of each
	of provincial or territorial medical surveillance		Calendar Year

#### **Planning Highlight**

• Continue to report to Canadian provincial and territorial public health authorities all admissible applicants with a condition requiring medical surveillance.

## **Sub-program 4.1.3: Interim Federal Health**

The Interim Federal Health (IFH) Program provides limited, temporary coverage of health-care costs, under the authority of an Order in Council. The target population includes resettled refugees, protected persons, refugee claimants, and persons detained under IRPA. In general, eligibility and level of coverage under the IFH Program are determined by the beneficiary's status in Canada. The program offers five types of coverage: Expanded Health Coverage, Health-Care Coverage, Public Health or Public Safety Health-Care Coverage, coverage for the Immigration Medical Examination and coverage for detainees. Most beneficiaries receive Health-Care Coverage, which is a level of coverage similar to the coverage Canadians receive through their provincial/territorial health insurance plans. The program helps protect public health and public safety and supports the successful settlement of resettled refugees receiving government support. IFH Program beneficiaries with valid coverage access health services through registered health care providers, who are reimbursed directly by the IFH claims administrator for covered services.

**Budgetary Financial Resources (dollars)** 

	Bungetur j r manerar reesources (uor	-W-1 5)		
	2014–2015	2015–2016	2016–2017	
Planned Spending		Planned Spending	Planned Spending	
	53,259,266	53,345,757	53,310,390	

2014–2015	2015–2016	2016–2017
23	22	22

<b>Expected Result</b>	Performance Indicator	Target	Date to be Achieved
Eligible clients receive health services that reduce risks to the	Percentage of refugee claimants who received an immigration medical examination	100%	End of each Fiscal Year
health and safety of Canadians	Percentage of IFH Program beneficiaries by coverage type who obtain health services that reduce risk to public health and public safety	<ul> <li>Public Health or Public Safety Health-care Coverage: 100%</li> <li>Expanded Health-care Coverage: TBD</li> <li>Health-care Coverage: TBD</li> </ul>	End of each Calendar Year

## **Planning Highlight**

• Continue to implement the IFH Program in accordance with the Order in Council<sup>49</sup> to provide health-care services to eligible beneficiaries.

## **Program 4.2: Migration Control and Security Management**

This program aims to ensure the managed migration of foreign nationals and newcomers to Canada. As such, in accordance with IRPA and accompanying regulations, CIC facilitates the travel of bona fide permanent residents, visitors, students and temporary workers while protecting the health, safety and security of Canadians by effectively managing migration access and controlling entry. This is accomplished through a variety of policy and operational measures, including visa policy interventions, anti-fraud measures, eligibility and admissibility criteria, negotiations of bilateral and multilateral information-sharing agreements and treaties, security updates to travel and immigration status documents, as well as revisions to identity management practices. Strategic partnership engagements with security and public safety-related departments are another essential component of this program.

**Budgetary Financial Resources (dollars)** 

Budgetar y 1 manerar resources (donars)				
2014-2015	2014–2015	2015–2016	2016–2017	
Main Estimates	Planned Spending	Planned Spending	Planned Spending	
84,966,649	84,966,649	84,402,341	87,100,571	

Planned spending increases over the planning period as resources for volume demands are shifted from other programs.

2014–2015	2015–2016	2016–2017
702	693	696

<b>Expected Result</b>	Performance Indicator	Target	Date to be Achieved
A managed migration of	Number of refused electronic	TBD (will be the number	Five years after
people to Canada that	travel authorizations (eTAs)	that represents a 10%	project
facilitates the movement		decline in the percentage	implementation
of legitimate travellers,		of non-U.S. visa-exempt	
while denying entry to		foreign nationals that are	
Canada at the earliest		refused at port of entry)	
point possible to those	Percentage of temporary resident	20%	Five years after
who pose a safety or	visa applicants enrolled		project
security risk, or are	biometrically		implementation
otherwise inadmissible	Immigration violation rate (based	≤ 3%	Within three years of
under IRPA	on a three-year average) following		exemption
	a visa policy decision on a country		
	(violations as a percentage of all		
	travellers from that country)		

#### **Planning Highlights**

- Implement regulatory amendments to support legislative amendments approved via the <u>Faster</u> <u>Removal of Foreign Criminals Act</u>.
- Enhance program integrity by developing and improving tools and procedures to facilitate the
  movement of non-complex citizenship and immigration applications through CIC's processing
  system without unnecessary delay, while ensuring that complex applications receive the proper
  level of review.

## **Sub-program 4.2.1: Permanent Resident Status Documents**

In accordance with IRPA, CIC must process and issue to all permanent residents a secure status document for travel purposes. The permanent resident card serves as proof of permanent resident status in Canada and may be easily verified by commercial carriers and border officers. While the permanent resident card also meets international travel document standards, it is not a travel document. The Permanent Resident Status Documents Program makes it difficult to access Canadian territory fraudulently. The program establishes a mechanism to verify compliance with the residency requirement, provides permanent residents with a status document confirming their right to live, work and study in Canada, provides permanent residents with access to government services, and enables them to be recognized and processed quickly at the border, thereby enhancing border security. While not mandatory within Canada, the permanent resident card is required for all permanent residents as proof of their status when seeking to re-enter Canada on a commercial carrier. It contains security features to reduce the risk of fraud. Permanent residents who obtained their status under previous immigration legislation or those who wish to replace an expired, lost or stolen permanent resident card may obtain one upon application. Limited use travel documents are also issued by visa offices overseas to qualified permanent residents outside of Canada who do not have a valid permanent resident card, to facilitate return travel to Canada.

**Budgetary Financial Resources (dollars)** 

2014 2015	/	2017 2017
2014–2015	2015–2016	2016–2017
Planned Spending	Planned Spending	Planned Spending
17,591,861	17,186,600	16,939,293

2014–2015	2015–2016	2016–2017
159	154	150

<b>Expected Result</b>	Performance Indicators	Targets	Date to be Achieved
Permanent residents have	Number of phase one (new) permanent	≥ 240,000	End of each Fiscal
required documentation to	resident cards issued	(Anticipated	Year
re-enter Canada		processing	
		volume)	
	Number of phase two (existing)	$\geq 140,000$	End of each Fiscal
	permanent resident cards issued	(Anticipated	Year
		processing	
		volume)	
	Number of permanent resident travel	10,000-20,000	End of each Fiscal
	documents issued	(Anticipated	Year
		processing	
		volume)	

#### **Planning Highlight**

• Redesign the permanent resident card, incorporating updated and enhanced first-, second- and third-level security features.

## **Sub-program 4.2.2: Visitors Status**

Under IRPA, all visitors to Canada require a temporary resident visa (TRV), except citizens of countries for which an exemption has been granted under the Regulations. A foreign national who wishes to come to Canada, and from a country for which a TRV is imposed, needs to apply at a Canadian embassy abroad prior to travelling to Canada. The Visitors Status Program aims to ensure that each applicant is screened to determine whether they meet the entry requirements, including that they will abide by the terms and conditions of entry, and are not inadmissible to Canada. The screening of travellers requiring a TRV is carried out by CIC in cooperation with its federal security partners. Once individuals arrive in Canada, their status needs to be maintained, regardless of whether they needed a visa to enter the country. The TRV is designed to prevent individuals who would abuse temporary entry from coming to Canada, and to facilitate the entry to Canada of genuine temporary residents. The requirement to obtain a TRV limits the number of immigration violations (e.g., refugee claims, no proper travel documents, not leaving Canada once the period of stay has expired, working illegally, etc.) and protects the health, safety and security of Canadians

**Budgetary Financial Resources (dollars)** 

2014–2015	2015–2016	2016–2017
Planned Spending	Planned Spending	Planned Spending
37,408,204	40,870,381	44,195,014

Planned spending increases over the planning period as resources from volume demands are shifted from other programs and new funding is received to address projected growth under this program.

11411411 11450 41 445 (1 1 1 2 5)			
	2014–2015	2015–2016	2016–2017
	298	304	315

<b>Expected Result</b>	Performance Indicators	Targets	Date to be Achieved
Visitors have been screened to ensure they do not pose a risk to the health, safety and security	Percentage of applicants (overseas and in-Canada) referred to CIC partners for security screening	3.5–4.5%; 0.5–2.5% (Historical data)	End of each Calendar Year
of Canadians	Percentage of applicants (overseas and in-Canada) refused for being found not to be legitimate visitors or ineligible for approval	16–19%; 8–11% (Historical data)	End of each Calendar Year
	Percentage of applicants (overseas and in-Canada) refused for inadmissibility or non-compliance	1–4%; 1–4% (Historical data)	End of each Calendar Year

## **Planning Highlights**

- Manage the Visitors Status Program to ensure that those who travel to Canada are approved to enter the country, while denying access to those who pose a threat.
- Continue to improve TRV services across the network and in key markets.

#### **Sub-program 4.2.3: Temporary Resident Permits**

Persons seeking temporary residence in Canada who do not meet IRPA requirements are subject to refusal of a TRV abroad, denial of entry at ports of entry, or refusal of extensions inland. In some cases, however, there may be compelling reasons for an officer to issue a temporary resident permit (TRP) to allow a person who is otherwise inadmissible to enter or remain in Canada. Under the TRP Program, designated officers may issue these permits abroad, at a port of entry or in Canada, depending on the circumstances. Grounds for issuance of a TRP include, among others, inadmissibility due to medical reasons, criminality, reasons of security, infringement of human or international rights, or organized crime. TRPs are issued for a limited, often short, period of time and are subject to cancellation at any time. TRPs provide officers with the flexibility to address exceptional circumstances and, in so doing, maintain the integrity of Canada's immigration program and protect the health, safety and security of Canadians.

**Budgetary Financial Resources (dollars)** 

2014–2015	2015–2016	2016–2017
Planned Spending	Planned Spending	Planned Spending
1,878,477	1,835,203	1,808,794

Human Resources (F 1 Es)			
2014–2015	2015–2016	2016–2017	
17	16	16	

Expected Result	Performance Indicators	Targets	Date to be Achieved
People seeking to enter or remain in Canada who would otherwise be inadmissible are granted a TRP*	Percentage of TRPs issued for security, organized crime, war crimes and/or crimes against humanity	0.75–1.0% (Historical data)	End of each Calendar Year
	Percentage of TRPs issued for criminality and/or serious criminality	57.5–62.5% (Historical data)	End of each Calendar Year
	Percentage of TRPs issued for other inadmissibilities or non-compliance	38–42% (Historical data)	End of each Calendar Year

<sup>\*</sup> When reasons to allow entry are compelling and sufficient to outweigh any potential risk the individual may pose to Canada.

## **Planning Highlight**

• Continue the issuance of TRPs on a case—by-case basis to allow persons who are otherwise inadmissible to enter or remain in Canada.

## **Sub-program 4.2.4: Fraud Prevention and Program Integrity Protection**

Under this program, operational policy is developed and procedures are designed in order to maintain confidence in Canada's citizenship and immigration system and to protect the safety and security of Canada while effectively delivering on economic and social objectives by selecting only those applicants that meet program requirements. Program integrity is achieved through case processing procedures that identify and refuse status to applicants who fail to meet eligibility and/or admissibility requirements, including fraud, and through referral of these cases for enforcement action where appropriate. Identity management contributes to strengthened program integrity by ensuring that services are delivered to the correct individual, developing efficiencies across multiple business lines, and allowing CIC to streamline interactions with repeat clientele. Identity management involves the application of procedures to establish, fix and manage client identity across CIC operations and between key partners based on personal identifiers, identity documents and biometrics identifiers.

**Budgetary Financial Resources (dollars)** 

2014–2015	2015–2016	2016–2017	
Planned Spending	Planned Spending	Planned Spending	
24,940,882	24,366,323	24,015,704	

11411411 11650 41 665 (1 125)				
2014–2015	2015–2016	2016–2017		
226	218	213		

<b>Expected Result</b>	Performance Indicators	Targets	Date to be Achieved
The integrity of Canada's	Percentage of applications processed for which risk	50%	End of each
citizenship and	indicator criteria have been applied in processing		Calendar Year
immigration programs is	(citizenship, permanent resident, and temporary		
assured	resident applications) over total number of		
	applications processed in these lines of business		
	Percentage of refused cases over the total number of	8%	End of each
	applications processed for Family Class spouses		Calendar Year
	Percentage of refused cases over the total number of applications processed for TRVs	16%	End of each Calendar Year

## **Planning Highlights**

- Implement a systematic and automated biographic and biometric information-sharing capability with the United States to reduce identity fraud, enhance screening decisions, and support other administrative and enforcement actions.
- Complete work to implement the eTA system for 2015–2016 in support of the <u>Beyond the Border Action Plan.</u> 50
- Continue implementation and monitoring of biometric screening and other identity management initiatives in the immigration program.

#### **Sub-program 4.2.5: Global Assistance for Irregular Migrants**

The Global Assistance for Irregular Migrants (GAIM) Program provides transfer payments in the form of contributions to trusted international, intergovernmental and non-governmental organizations (such as the International Organization for Migration) to fund activities and support for intercepted irregular migrants, such as meeting basic needs, providing medical care, identifying migrants to be referred to the appropriate authorities for refugee status determination, and facilitating voluntary return and reintegration in the country of origin if determined not to be in need of protection. The GAIM Program responds to the need for Canada to have a permanent program to manage the consequences of disrupting human-smuggling activities believed to be destined for Canada. It is triggered when the Prime Minister's Special Advisor on Human Smuggling identifies an event involving these activities and CIC agrees to implement the program. It also addresses the need for complementary activities that demonstrate Canada's commitment to transit states and international partners that would otherwise be encumbered with the costs of unintended consequences arising from smuggling-prevention activities. Offers of capacity building and support in managing the consequences of successful prevention of human smuggling have been critical in securing bilateral cooperation from transit states. The GAIM Program reflects CIC's role in Canada's whole-of-government strategy to combat human-smuggling activities. The program uses transfer payment funding from the contribution in support of the GAIM Program.

**Budgetary Financial Resources (dollars)** 

	2014–2015	2015–2016	2016–2017	
	Planned Spending	Planned Spending	Planned Spending	
	3,147,226	143,834	141,765	

Planned spending decreases in 2015–2016 due to the ending of temporary contribution funding for the Global Assistance for Irregular Migrants program.



**Human Resources (FTEs)** 

2014–2015	2015–2016	2016–2017
1	1	1

#### Performance Measurement

<b>Expected Result</b>	Performance Indicators	Targets	Date to be Achieved
Migrants who are	Percentage of migrants who received assistance to establish	90%	End of each Fiscal
determined not to	a business are "very satisfied," "satisfied" or "moderately		Year
be refugees	satisfied" with the performance of their business*		
reintegrate in	Percentage of migrants surveyed who received reintegration	80%	End of each Fiscal
their countries of	assistance who are "positive" about their future in their		Year
origin	home country		

<sup>\*</sup> The returning migrants who request assistance are first given a seminar by the implementing organization on how to identify business opportunities and to prepare a business plan. Once they submit a detailed business plan, the implementing organization reviews and works with the migrant to refine it. Once this is done the implementing organization provides funding (e.g., for tools and woodworking equipment for a carpentry business or downpayment for a truck for a transportation business) and other assistance (e.g., registering the business, help in finding premises, help in identifying suppliers, etc.) to start the business. All of this is done by the implementing organization using funds provided by CIC under GAIM.

#### **Planning Highlight**

• The Global Assistance for Irregular Migrants Program responds to irregular (i.e., unexpected) migration events. As such, is not possible to identify planning highlights for 2014–2015.

## Program 4.3: Canadian Influence in International Migration and Integration Agenda

As part of its mandate, CIC aims to influence the international migration and integration policy agenda. This is done by developing and promoting, together with other public policy sectors, Canada's position on international migration, integration and refugee protection issues, and through participation in multilateral, regional and bilateral forums. CIC works closely with partner countries to ensure the effective administration of immigration laws through the exchange of information, including biometric data. This international migration policy development helps Canada advance its interests in the context of international migration as well as meet its international obligations and commitments. CIC supports international engagement and partnerships through membership in and contributions to such organizations as the International Organization for Migration, Regional Conference on Migration, the UNHCR Global Forum on Migration and Development<sup>51</sup>, and Intergovernmental Consultations on Migration, Asylum and Refugees. The program uses transfer payment funding from the following programs: grant for Migration Policy Development; International Organization for Migration; and International Holocaust Remembrance Alliance.

**Budgetary Financial Resources (dollars)** 

2014-2015		2014–2015	2015–2016	2016–2017	
	Main Estimates	Planned Spending	Planned Spending	Planned Spending	
	8,156,032	8,156,032	8,010,725	7,922,053	

Tuman Resources (FTEs)		
2014–2015	2015–2016	2016–2017
57	55	54

Expected Result	Performance Indicator	Target	Date to be Achieved
Canadian positions on	Percentage of decisions/reports from international	60%	End of each Fiscal
managed migration,	meetings and fora identified as important* that		Year
integration, and	reflect the delivered CIC migration-related position.		
international protection			
are advanced in			
international fora			

<sup>\*</sup> International meetings or fora are defined as important if they provide an opportunity to advance a position that furthers the objectives in CIC's International Strategy or annually defined priorities.

## **Planning Highlights**

- Continue to engage international organizations such as the <u>Global Forum on Migration and Development</u>, the <u>Intergovernmental Consultations on Migration</u>, <u>Asylum and Refugees</u>, the <u>United Nations High Commissioner for Refugees</u>, the Regional Consultations on Migration, and the International Organization for Migration.
- Host the Five Country Conference in April 2014, including planning for a spring 2014 plenary for heads of delegations.

## Program 4.4: Passport

CIC is accountable for the <u>Passport Program</u>, and collaborates with <u>Service Canada</u> and <u>Foreign Affairs</u>, <u>Trade and Development Canada</u> for the delivery of passport services. The program is managed through a revolving fund. The program enables the issuance of secure Canadian travel documents through authentication of identity and entitlement, facilitates travel, and contributes to international and domestic security.

**Budgetary Financial Resources (dollars)** 

	2014–2015 Main Estimates	2014–2015 Planned Spending	2015–2016 Planned Spending	2016–2017 Planned Spending
Gross Expenditures	419,548,572	419,548,572	417,971,894	426,344,429
Respendable Revenue	(673,740,810)	(673,740,810)	(654,469,672)	(673,802,940)
Net Revenue	(254,192,238)	(254,192,238)	(236,497,778)	(247,458,511)

**Human Resources (FTEs)** 

2014–2015	2015–2016	2016–2017	
802	784	791	

#### **Performance Measurement**

<b>Expected Results</b>	Performance Indicators	Targets	Date to be Achieved
Canadians have access to			End of each Fiscal
secure travel documents	Aviation Organization Annex 9 <sup>53</sup> standards and		Year
	recommended practices*		
	Percentage of Canadians having access to a passport	90%	End of each Fiscal
	point of service within 100 kilometres in Canada		Year
Canadians are satisfied	Percentage of clients who report they have been	90%	End of each Fiscal
with passport services	satisfied with services they have received		Year

<sup>\*</sup> Annex 9 to the Convention on International Civil Aviation contains standards and recommended practices on border clearance formalities related to travel document security and issuance. Specifically, CIC's Passport Program has direct responsibility for eight legally binding standards and six recommended practices.



## **Planning Highlights**

- Advance program modernization in collaboration with Service Canada to enhance passport services and program integrity by strengthening business processes and enabling systems, while ensuring the financial sustainability of the <a href="Passport Program">Passport Program</a>.
- Strengthen the security and integrity of the Passport Program by undertaking security-oriented improvements in alignment with Passport Program modernization, Government of Canada priorities and international standards.
- Adopt common Government of Canada administrative business processes and optimize synergies with CIC practices and systems.



## **Program 5.1: Internal Services**

Internal services are groups of related activities and resources that are administered to support the needs of programs and other corporate obligations of an organization. These groups are: management and oversight, services; communications services; legal services; human resources management services; financial management services; information management services; information technology services; real property services; materiel services; acquisition services; and travel and other administrative services. Internal services include only those activities and resources that apply across an organization and not those provided specifically to a program.

**Budgetary Financial Resources (dollars)** 

2014–2015 Main Estimates		2014–2015 Planned Spending	2015–2016 Planned Spending	2016–2017 Planned Spending
				1 8
	164,414,885	164,414,885	159,175,833	156,883,132

#### **Human Resources (FTEs)**

2014–2015	2015–2016	2016–2017
1,487	1,421	1,392

#### **Planning Highlights**

- Launch improvements to the Global Case Management System (GCMS) in summer and fall 2014, to introduce the following modernization elements and to gain overall efficiencies:
  - A new intake method for prospective immigrants to express an interest in coming to Canada;
  - Enable exchange of fingerprints and other biometric data with the United States for security screening of foreign nationals;
  - o online applications for Citizenship grants;
  - o replacement of aging Field Operations Support System (FOSS); and
  - technological changes to support compliance for the International Students Program and TFW Program.
- Advance progress on information technology and information management projects undertaken to improve the service delivery network by April 2015 such as completing the passport Administrative Service Fees Project and FOSS replacement for the <u>Canada Border Services</u> Agency.
- Complete the move of the call centre to a new service provider by December 2014.
- Continue monitoring of Access to Information program-related internal service delivery to strengthen client service.
- Complete the close-out review of the Budget 2012 implementation measures; implement and manage small office closure activities; and provide CIC corporate application access to employees in the <a href="Passport Program">Passport Program</a> to support the integration of employees and functions into CIC by April 2015.
- Continue efforts to advance the Management Accountability Framework, Enterprise Project
  Management, Compliance and Risk Management, client satisfaction measurement, greening
  government operations and related management files in order to improve management practices,
  accountability and compliance.



• Implement the new <u>Directive on Performance Management</u><sup>54</sup> to ensure that the work of employees aligns with strategic objectives and priorities, and that both managers and employees are accountable for results. Continue to implement key strategic human resources initiatives such as the employment equity and official languages action plans to enable a healthy workplace and a high-performing, innovative and collaborative work force.

As required by the <u>Federal Sustainable Development Act</u>, CIC will update its Departmental Sustainable Development Strategy in response to the 2013–2016 FSDS. CIC is a participant in the 2013–2016 Federal Sustainable Development Strategy and contributes to Theme IV (Shrinking the Environmental Footprint—Beginning with Government) targets through the Internal Services Program. The Department plans to:

- reduce the departmental greenhouse gas emissions from its fleet by 17% below 2005 levels by 2020;
- take action to embed environmental considerations into public procurement, in accordance with the federal *Policy on Green Procurement*; 55
- develop an approach to maintain or improve the sustainability of its workplace operations; and
- establish Specific, Measurable, Achievable, Relevant and Time-bound (SMART) targets to reduce the environmental impact of its services to clients.

Additional details on CIC's sustainable development activities can be found in the Greening Government Operations Supplementary Information Table. 56

## SECTION III: SUPPLEMENTARY INFORMATION

## **Future-Oriented Statements of Operations**

The consolidated future-oriented financial highlights presented in this subsection are intended to serve as a general overview of the financial operations of Citizenship and Immigration Canada (CIC). These consolidated future-oriented financial highlights are prepared on an accrual basis and contribute to strengthening accountability and improving transparency and financial management.

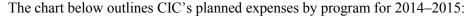
Because the future-oriented statement of operations is prepared on an accrual accounting basis and the forecast and planned spending amounts presented in other sections of this report are prepared on an expenditure basis, amounts will differ.

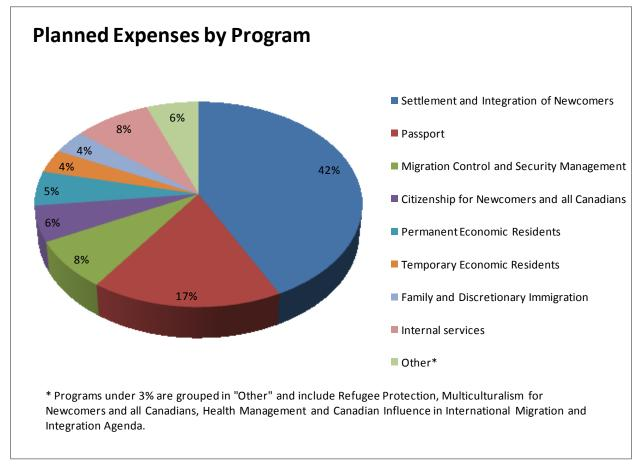
## Consolidated Future-oriented Condensed Statement of Operations For the Year Ending March 31 (dollars)

	\$ Change	Estimated Results 2013–2014	Planned results 2014–2015
Total expenses	68,505,375	2,294,237,028	2,362,742,403
Total revenues	179,179,919	504,509,703	683,689,622
Net cost of operations	(110,674,544)	1,789,727,325	1,679,052,781

The total departmental expenses are expected to increase by \$68 million or 3.0 percent from \$2.29 billion in 2013–2014 to \$2.36 billion in 2014–2015. This increase is attributable to the fact that CIC assumed responsibility for Passport Canada as of July 2, 2013. Only nine months of the Passport Program's expenses are included in CIC's estimated expenses for 2013–2014 versus a full 12 months in the 2014–2015 planned expenses. Transfer payments comprise the majority of planned expenses (41.2% or \$973 million in 2014–2015).

The increase of \$179 million in revenues from 2013–2014 to 2014–2015 is due to the fact that only nine months of the Passport Program's revenues are included in CIC's estimated revenues for 2013–2014 versus a full 12 months in the 2014–2015 planned revenues.





#### **Consolidated Future-oriented Statement of Operations**

A more detailed future-oriented statement of operations and associated notes, including a reconciliation of the net costs of operations to the requested authorities, can be found on the CIC's Web site.<sup>57</sup>

## **List of Supplementary Information Tables**

All electronic supplementary information tables found in the 2014–2015 *Reports on Plans and Priorities* can be found on the <u>CIC Web site</u>:

- Details on Transfer Payment Programs;
- Disclosure of Transfer Payment Programs under \$5 Million;
- Up-Front Multi-Year Funding;
- Greening Government Operations;
- Upcoming Internal Audits Over the Next Three Fiscal Years;
- Upcoming Evaluations Over the Next Three Fiscal Years; and
- Status Report on Transformational and Major Crown Projects.



## **Tax Expenditures and Evaluations Report**

The tax system can be used to achieve public policy objectives through the application of special measures such as low tax rates, exemptions, deductions, deferrals and credits. The Department of Finance publishes cost estimates and projections for these measures annually in the <u>Tax Expenditures and Evaluations</u><sup>58</sup> publication. The tax measures presented in the <u>Tax Expenditures and Evaluations</u> publication are the sole responsibility of the Minister of Finance.

## SECTION IV: ORGANIZATIONAL CONTACT INFORMATION

For any additional information, on this report or other parliamentary reports for Citizenship and Immigration Canada, please contact <a href="mailto:ParliamentaryReports-Rapp



## **ENDNOTES**

- <sup>1</sup> Treasury Board Secretariat Estimates Publications and Appropriation Acts, www.tbs-sct.gc.ca/ems-sgd/esp-pbc/esp-pbc-eng.asp.
- <sup>2</sup> Selected Departmental Performance Reports for 2008–2009—Department of Industry, Department of Transport. Report of the Standing Committee on Public Accounts, September 2010,
- www.parl.gc.ca/HousePublications/Publication.aspx?Mode=1&Parl=40&Ses=3&Language=E&DocId=4653561&File=0.
- <sup>3</sup> Strengthening Parliamentary Scrutiny of Estimates and Supply. Report of the Standing Committee on Government and Operations Estimates, June 2012, www.parl.gc.ca/HousePublications/Publication. aspx?DocId=5690996&Language=E&Mode=1&Parl=41&Ses=1.
- <sup>4</sup> Whole-of-government framework, www.tbs-sct.gc.ca/ppg-cpr/frame-cadre-eng.aspx.
- <sup>5</sup> CIC's ministers and deputy minister, www.cic.gc.ca/english/DEPARTMENT/minister/index.asp.
- <sup>6</sup> Immigration and Refugee Board of Canada, www.irb-cisr.gc.ca/eng/Pages/index.aspx.
- <sup>7</sup> Canadian Race Relations Foundation, www.crr.ca/en
- <sup>8</sup> All federal legislation can be accessed on the Department of Justice Web site at http://laws.justice.gc.ca.
- <sup>9</sup> CIC's programs, www.cic.gc.ca.
- <sup>10</sup> Canada Border Services Agency, www.cbsa-asfc.gc.ca.
- <sup>11</sup> Department of Canadian Heritage, www.pch.gc.ca.
- <sup>12</sup> News Release for Passport Canada, www.cic.gc.ca/english/department/media/releases/2013/2013-05-08.asp.
- <sup>13</sup> Foreign Affairs, Trade and Development Canada, www.international.gc.ca/international/index.aspx?lang=eng.
- <sup>14</sup> Service Canada passport services, www.servicecanada.gc.ca/eng/goc/passport.shtml.
- 15 News Release for International Experience Canada, www.cic.gc.ca/english/department/media/notices/2013-08-31.asp.
- <sup>16</sup> Treasury Board Directive on Performance Management, www.tbs-sct.gc.ca/pol/doc-eng.aspx?id=27146&section=text.
- <sup>17</sup> Disability Management Initiative, www.tbs-sct.gc.ca/hrh/dmi-igi/wds-mst/disability-incapacite09-eng.asp.
- <sup>18</sup> Employment and Social Development Canada, www.hrsdc.gc.ca/eng/home.shtml.
- <sup>19</sup> Canada's Economic Action Plan 2013, http://actionplan.gc.ca/en/page/economic-action-plan-2013.
- <sup>20</sup> Pan-Canadian Framework for the Assessment and Recognition of Foreign Qualifications, www.hrsdc.gc.ca/eng/jobs/credential\_recognition/foreign/framework.shtml.
- <sup>21</sup> Speech from the Throne, www.pm.gc.ca/eng/photo-gallery/speech-throne-seizing-canadas-moment.
- <sup>22</sup> 2014 Budget, www.budget.gc.ca/2014/home-accueil-eng.html?utm\_source=GoC-Site&utm\_medium=Priority&utm\_term=English&utm\_campaign=Budget\_2014
- <sup>23</sup> Immigrant Investor Program, www.cic.gc.ca/enGllsh/immigrate/business/investors/index.asp.
- <sup>24</sup> Ministerial Instructions, www.cic.gc.ca/english/department/mi.
- <sup>25</sup> Federal-Provincial-Territorial Vision Action Plan News Release, www.cic.gc.ca/english/department/media/releases/2012/2012-11-16.asp.
- <sup>26</sup> 2014–2015 Main Estimates, www.tbs-sct.gc.ca/ems-sgd/esp-pbc/esp-pbc-eng.asp.
- <sup>27</sup> 2013–2016 Federal Sustainable Development Strategy, www.ec.gc.ca/dd-sd/default.asp?lang=En&n=A22718BA-1.
- <sup>28</sup> CIC's sustainable development page, www.cic.gc.ca/english/department/rpp/sd.asp.
- <sup>29</sup> Federal Sustainable Development Strategy, www.ec.gc.ca/dd-sd.
- <sup>30</sup> Annual Report to Parliament on Immigration 2013, www.cic.gc.ca/english/resources/publications/annual-report-2013/index.asp.
- <sup>31</sup> Federal Skilled Trades Program, www.cic.gc.ca/english/immigrate/trades.



- <sup>32</sup> Canada-Québec Accord relating to Immigration and Temporary Admission of Aliens. www.cic.gc.ca/english/department/laws-policy/agreements/quebec/can-que.asp.
- <sup>33</sup> 1951 Convention Relating to the Status of Refugees,

https://treaties.un.org/pages/ViewDetailsII.aspx?&src=UNTSONLINE&mtdsg\_no=V~2&chapter=5&Temp=mtdsg2&lan g=en.

- <sup>34</sup> 1967 Protocol, https://treaties.un.org/pages/ShowMTDSGDetails.aspx?src=UNTSONLINE&tabid=2&mtdsg\_no=V-5&chapter=5&lang=en#Participants.
- <sup>35</sup> Convention against Torture and Other Cruel, Inhuman or Degrading Treatment or Punishment, https://treaties.un.org/pages/ViewDetails.aspx?src=TREATY&mtdsg\_no=IV-9&chapter=4&lang=en\_
- <sup>36</sup> Canadian Charter of Rights and Freedoms, http://laws-lois.justice.gc.ca/eng/const/page-15.html.
- <sup>37</sup> Immigration and Refugee Protection Regulations, http://laws.justice.gc.ca/eng/regulations/SOR-2002-227.
- <sup>38</sup> United Nations High Commissioner for Refugees, www.unhcr.ca.
- <sup>39</sup> Blended Visa Office-referred Program, www.cic.gc.ca/english/refugees/sponsor/vor.asp.
- <sup>40</sup> Roadmap for Canada's Official Languages 2013–2018, www.pch.gc.ca/eng/1358263602229.
- <sup>41</sup> International Organization for Migration, www.canada.iom.int.
- <sup>42</sup> Discover Canada, www.cic.gc.ca/english/resources/publications/discover/index.asp.
- <sup>43</sup> International Holocaust Remembrance Alliance, www.holocaustremembrance.com.
- <sup>44</sup> Global Centre for Pluralism, www.pluralism.ca.
- <sup>45</sup> Inter-Action, www.cic.gc.ca/english/multiculturalism/funding/index.asp.
- <sup>46</sup> Public Health Agency of Canada, www.phac-aspc.gc.ca.
- <sup>47</sup> Royal Canadian Mounted Police, www.rcmp-grc.gc.ca.
- <sup>48</sup> Canadian Security Intelligence Service, www.csis-scrs.gc.ca.
- <sup>49</sup> Interim Federal Health Program Order in Council, http://laws-lois.justice.gc.ca/eng/regulations/SI-2012-26/FullText.html.
- <sup>50</sup> Beyond the Border Action Plan, www.actionplan.gc.ca/en/content/beyond-border.
- <sup>51</sup> Global Forum on Migration and Development, www.gfmd.org/.
- <sup>52</sup> Intergovernmental Consultations on Migration, Asylum and Refugees, www.igc.ch.
- 53 Annex 9 to the Convention on International Civil Aviation, www2.icao.int/EN/AVSEC/FAL/Pages/Annex9.aspx.
- <sup>54</sup> Directive on Performance Management, www.tbs-sct.gc.ca/pol/doc-eng.aspx?id=27146&section=text.
- <sup>55</sup> Policy on Green Procurement, www.tpsgc-pwgsc.gc.ca/ecologisation-greening/achats-procurement/politique-policyeng.html.
- <sup>56</sup> Supplementary information tables, www.cic.gc.ca/english/resources/publications/rpp/2014-2015/index.asp.
- <sup>57</sup> CIC's complete future-oriented financial statements, www.cic.gc.ca/english/resources/publications/fofs/fofs14-15.asp.
- <sup>58</sup> Government of Canada Tax Expenditures, www.fin.gc.ca/purl/taxexp-eng.asp.

